

AIRSIDE WORKS PROCEDURE MANUAL

## FOR CHANGI AIRPORT

**Compiled by** 

Standards and Health Unit Engineering & Development Cluster

Version 24/2021

12 November 2021

#### CONTENTS

#### PROCEDURE

1	CLOSURE OF RUNWAY FOR TWO (2) HOURS OR LESS TO CARRY OUT WORK	AWP/5
2	CLOSING OF RUNWAY FOR MORE THAN TWO (2) HOURS TO CARRY OUT WORK	AWP/7
3	PROCEDURE FOR DRIVERS ACCESSING VICINITY OF RUNWAY 3	AWP/11
4	CLOSING OF TAXIWAY/TAXILANE FOR THREE (3) DAYS OR LESS	AWP/12
5	CLOSING OF TAXIWAY/TAXILANE FOR MORE THAN THREE (3) DAYS	AWP/14
6	CLOSING OF AIRCRAFT STAND TO CARRY OUT APRON PAVEMENT MAINTENANCE/PROJECT WORK	AWP/16
7	CONDUCTING RUNWAY SCHEDULED INSPECTION	AWP/18
8	CONDUCTING TAXIWAY/TAXILANE DAILY INSPECTION AND GENERAL MAINTENANCE CHECK	AWP/21
9	CONDUCTING AIRCRAFT STAND DAILY INSPECTION AND GENERAL MAINTENANCE CHECK	AWP/22
10	NORMAL OPENING OF RUNWAY/TAXIWAY/TAXILANE CLOSURE	AWP/23
11	EMERGENCY OPENING OF RUNWAY/TAXIWAY/TAXILANE CLOSURE	AWP/24
12	NORMAL OPENING OF AIRCRAFT STAND CLOSURE	AWP/25
13	EMERGENCY OPENING OF AIRCRAFT STAND CLOSURE	AWP/26
14	RESPONSE TO WILDLIFE STRIKE INCIDENT	AWP/27
15	RESPONSE TO HANDLE FOD FOUND IN THE AIRCRAFT MANOEUVRING AREA	AWP/30
16	RESPONSE TO LOCAL ACTION	AWP/34

17	RESPONSE TO CATEGORY II ILS OPERATION	AWP/37
18	RESPONSE TO LEAKAGE INCIDENT ON RUNWAY /TAXIWAY /TAXILANE /AIRCRAFT STAND	AWP/39
19	APPLYING RUNWAY /TAXIWAY /TAXILANE /AIRCRAFT STAND CLOSURE TO CARRY OUT MAINTENANCE/PROJECT WORK	AWP/41
20	APPLYING EMERGENCY RUNWAY/TAXIWAY/TAXILANE CLOSURE TO CARRY OUT REPAIR WORK	AWP/46
21	PREPARING AND DISSEMINATING AIP AMENDMENT/AIP SUPPLEMENT	AWP/50
22	RESPONSE TO CABLE DAMAGE BY PROJECT CONTRACTOR DURING EXCAVATION WORK	AWP/51
23	PROCEDURE FOR CANCELLING RUNWAY/TAXIWAY/TAXILANE/AIRCRAFT STAND CLOSURE OUTSIDE CAG NORMAL WORKING HOURS	AWP/52
24	PROCESS FLOW ON UPDATING OF AERODROME MANUAL, AIRPORT OPERATIONAL AND SAFETY(AOS), AIRSIDE WORKS PROCEDURE (AWP)	AWP/53
25	RESPONSE TO CRASH ON LAND WITHIN CHANGI AIRPORT WITHIN AES TURN-OUT AREA (RUNWAY 1, 2 or 3)	AWP/55
26	RESPONSE TO DISABLED AIRCRAFT RECOVERY AT RUNWAY 3 AND ASSOCIATED TAXIWAYS	AWP/56
27	PROCESS FLOW ON COMMISSIONING AND HANDING OVER UPON COMPLETION OF PROJECT AT MOVEMENT AREA	AWP/57
28	PROCESS FLOW ON DESIGN CHECK TO ENSURE COMPLIANCE TO CAAS MANUAL OF AERODROME STANDARDS	AWP/65
29	SAFETY BRIEFING WORKFLOW FOR AIRSIDE SAFETY INDUCTION BRIEFING (ASIB) & AIRPORT OPERATIONAL SAFETY REQUIREMENTS(AOS)	AWP/66

#### 30 SAFETY INSPECTION FRAMEWORK (DEVELOPMENT / AWP/67 PROJECT)

## PROCEDURE 1: CLOSURE OF RUNWAY FOR TWO (2) HOURS OR LESS TO CARRY OUT WORK

For any ad-hoc closure of runway for two (2) hours or less, Airside Safety Inspection Teams/Airfield Lighting Shift Team to inform CAG REP Officer for co-ordination. (For closure of runway for two (2) hours or more, refer to Procedure 2) CAG REP Officer to call Changi Tower (at 6541-2416) or Changi East Tower (at 6592-2295) prior to closure to arrange for closure window CAG REP Officer shall: Inform Airside Safety Inspection Teams/Airfield Lighting Shift Team, sweeper or external contractors (if any) on the closure time and time to RV at REP Hut Issue number tags to all vehicles & machinery and record all entry using Form A & C Obtain permission from Changi Tower through 121.9MHz (Runway 1) or Changi East Tower through 119.675MHz (Runway 3) to close runway. Airside Safety Inspection Teams/Airfield Lighting Shift Team shall: Conduct REP safety briefing to work parties if there are external contractors Standby for approval to Runway closure approved No be given by Changi by Changi Tower/Changi Tower / Changi East East Tower? Tower. Yes CAG REP Officer shall: Perform readback of permission received to Changi Tower/Changi East Tower. Ensure traffic lights have been turned from red to green (to remind ATC if needed) before lifting drop arm barrier Ensure that all vehicles & machinery entering the runway display number tags, have yellow flashing lights switched on & have the latest aerodrome chart. To lower the arm barrier after all vehicles and work parties have entered the closed runway. Airside Safety Inspection Teams/Airfield Lighting Shift Team shall: Request FMC to switch off all the runway lights and to allow only maximum two (2) types of lighting circuits to be switched on at All work parties shall commence inspection and maintenance works. At no time shall unmanned machinery be parked on the runway. FMC shall ensure that only maximum two (2) types of lighting circuits are allowed to be switched on at any one time for maintenance check throughout the runway closure. CAG REP Officer are required to liaise closely with all work parties working within the runway to monitor their entry and exit movements. CAG REP Officer shall also be on radio alert and respond to Changi Tower/Changi East Tower's instructions throughout the runway closure (e.g. for emergency opening of the runway). END

#### Additional Note:

- (a) CAG REP Officer, Airside Safety Inspection Teams/Airfield Lighting Shift Team shall:
  - Check the two (2) yellow flashing lights on their rovers are serviceable before the start of runway closure.
  - Check the serviceability of the radio set by establishing a comms check with Changi Apron at least once a day at the start of the shift.
  - Check the serviceability of the transponder by observing that the green LED is blinking (2 times per sec).
  - Refer to "CAT1 Airside Driving Theory Handbook" for further details.
- (b) In the event that Changi Tower/Changi East Tower needs to re-open the closed runway, CAG REP Officer shall ensure that all personnel, vehicles and machinery, etc. are evacuated from the runway within the time specified below upon notification by Changi Tower/Changi East Tower. All workers need to sign out and vehicle/machinery tags need to be accounted for. If the runway cannot be re-opened within the stipulated period, CAG REP Officer shall inform Changi Tower/Changi East Tower in advance. Airside Safety Inspection Teams/Airfield Lighting Shift Team shall inform FMC who will in turn inform the CAG Team Leader in-charge of aircraft pavement and AFL. REP Officer shall jointly with ASIT/ASLT carry out the FINAL inspection to ensure all workers, vehicles, machines and equipment have vacated the runway.

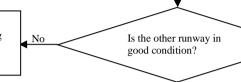
Closure time	Estimated lead time for evacuation
Less than or equal to 30 minutes (i.e. time-limited works)	5 minutes
More than 30 minutes	30 minutes

(c) Ad-hoc closure refers to closures which are not part of the scheduled daily inspections that are reflected in the AIP/AIP Sup.

### PROCEDURE 2: CLOSING OF RUNWAY FOR MORE THAN TWO (2) HOURS TO CARRY OUT WORK

Before the start of the planned runway closure period, the Airside Safety Inspection Teams (ASITs)/Airfield Lighting Shift Team shall contact Changi Tower/Changi East Tower through radio set (121.9 MHz/119.675 MHz) to get approval to carry out inspection of the other runway, i.e. runway not intended to be closed for more than 2 hours. This is to ensure that the other runway is in fully serviceable condition before the planned runway closure of more than 2 hours is carried out. Please also refer to <u>Procedure 7</u> when inspecting the other runway.

ASIT shall\_request Changi Tower/Changi East Tower's permission to mobilise necessary resources to rectify the defect found on the other runway before continuing with the original planned runway closure. ASIT shall inform CAG REP officer (on standby at REP post) should there be any delay to scheduled runway closure.



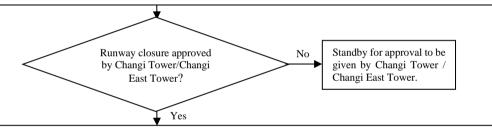
Yes

#### CAG REP Officer shall:

- Inform Airside Safety Inspection Teams/Airfield Lighting Shift Team, sweeper or external contractors (if any) on the closure time and time to RV at REP Hut
- Issue number tags to all vehicles & machinery and record all entry using Form A & C
- Update movement chart on the work areas and contact numbers of work supervisors;
- Obtain permission from Changi Tower through 121.9MHz (Runway 1) or Changi East Tower through 119.675MHz (Runway 3) to close runway.

Airside Safety Inspection Teams/Airfield Lighting Shift Team shall:

- Conduct REP safety briefing to work parties if there are external contractors
- Brief on any special activity or event that will be taking place on the closed runway during the closure, e.g. aircraft crossing.



#### **Runway Closure**

CAG REP Officer & REP Support Officer shall:

- Perform readback of permission received to Changi Tower/Changi East Tower. Ensure traffic lights have been turned from red to green (to remind ATC if needed) before lifting drop arm barrier
- Complete relevant checklist(s) for runway closure, in accordance to CAG Airside Operation's SOP;
- Ensure that all vehicles & machinery entering the runway display number tags, have latest aerodrome chart and yellow flashing lights switched on.
- Record the time at which vehicles/machinery enter the runway;
- Check that the number of workers entering with each vehicle tallies with the records;
- Regulate the vehicular movement into the runway and ensuring that escort vehicle not escorting more than 2 vehicles;
- Lower the drop arm barrier after the last vehicle had entered the runway.

Airside Safety Inspection Teams/Airfield Lighting Shift Team shall:

• Request FMC to switch off all the runway lights and to allow only maximum two (2) types of lighting circuits to be switched on at any one time for maintenance check.

Advanced party (including ASITs), Airfield Lighting Shift Team and all work parties shall enter the runway through REP:

(i) Advance Party would proceed to set up the following closure markers as per Annex 1 and inform CAG REP Officer when closure markers are properly deployed:

▼ 1

- Lighted and white cross markers at each end of the runway and properly weighted down;
- Lighted obstruction marker boards across taxiways as shown in Annex 1 for runway 1 and Annex 3 for runway 3; and
- Reflective cones across all other taxiways connecting to closed runway.

(ii) All work parties shall enter the REP to their designated work site.

Runway Opening

CAG REP Officer & REP Support Officer shall:

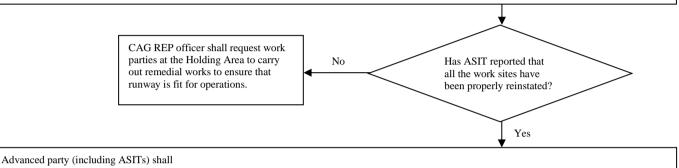
- Alert all work parties to start packing up 1 hour before scheduled runway opening time
- · Check records of movements into/out of closed runway on Form A & C are accounted for after all work parties vacated runway

1

- Ensure all vehicles & machinery tags returned and tallied.
- Lift the drop arm barrier for vehicles & machinery to vacate

Airside Safety Inspection Teams/Airfield Lighting Shift Team shall:

• Carry out inspection on work sites.



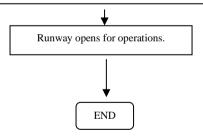
Retrieve all obstruction markers and cones placed across connecting taxiways, lighted and white cross markers at the runway.

• Account for all obstruction markers and cones retrieved.

. CAG REP Officer shall jointly with ASIT/ASLT carry out the FINAL inspection to ensure all workers, vehicles, machines and equipment have vacated the runway.

CAG REP officer shall:

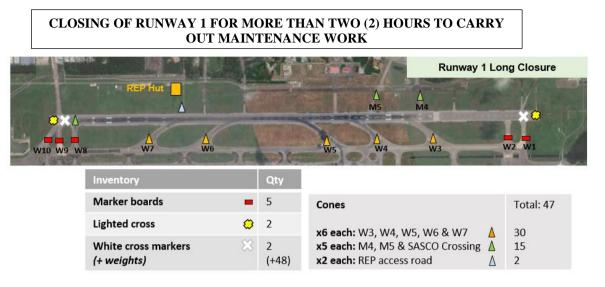
- Inform Changi Tower through 121.9MHz (Runway 1) or Changi East Tower through 119.675MHz (Runway 3) that closed runway is safe for aircraft operations.
- Ensure traffic lights have been turned from green to red (to remind ATC if needed) and drop arm barrier lowered



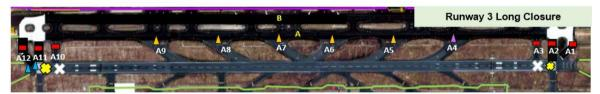
#### Additional Notes:

- (a) Where runway closure period is more than three (3) days or where a section of the runway is closed for more than 3 days, closed runway markings (white cross complying with CAAS Manual of Aerodrome Standards) shall be placed at not more than 300 m intervals along the runway or closed runway section.
- (b) In the event that Changi Tower / Changi East Tower needs to reopen the closed runway, the CAG REP Officer, Airside Safety Inspection Teams(ASIT)/Airfield Lighting Shift Team(ALST) shall ensure that all personnel, vehicles and machinery, etc. be evacuated from the runway within 30 minutes upon notification by Changi Tower / Changi East Tower.
- (c) NOTAM shall be issued for cancellation of the inspection and maintenance closures of the other runway when one runway is closed for maintenance or project works for more than 2 hours or where there are conflicts in closure timings resulting in closing of both runways at the same time.
- (d) All forms need to be filled in and submitted to CAG REP officer before being allowed to enter runway. These forms can be obtained from CAG REP officer.
- (e) All personnel involved in the runway maintenance closure shall refer to any risk assessments conducted and/or proposals for any interim deviation from this procedure.

## Annex 1



CLOSING OF RUNWAY 3 FOR MORE THAN TWO (2) HOURS TO CARRY OUT MAINTENANCE WORK

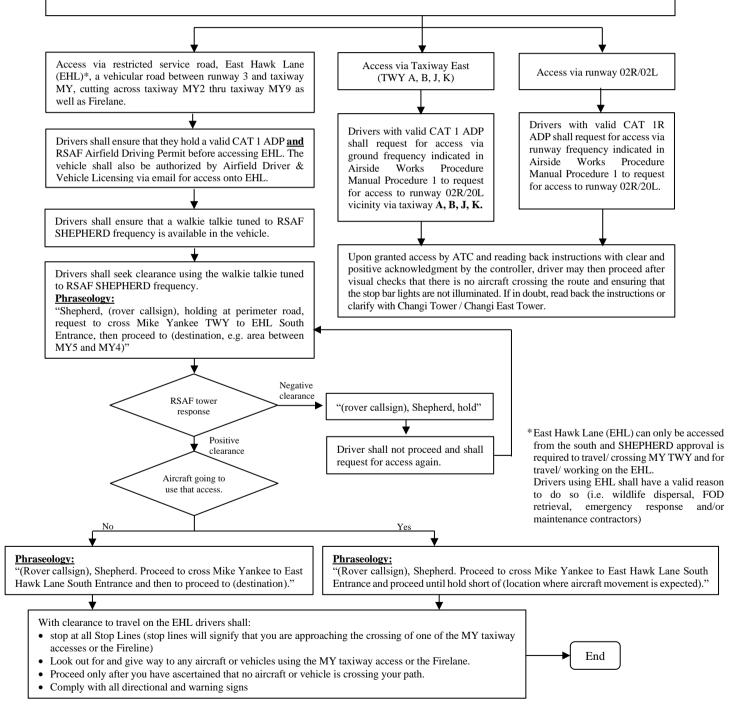


Inventory		Qty	Cones		Total: 4
Marker boards		6	Cones		TOLAL 4
Lighted cross	0	2	<b>x9 each:</b> A4 <b>x6 each:</b> A5, A6, A7, A8, A9	Δ	9 30
White cross markers (+ weights)	8	2 (+48)	x2 each: REP access road & 2 Edge lights near A12		4

#### PROCEDURE 3: PROCEDURE FOR DRIVERS ACCESSING VICINITY OF RUNWAY 3

The CAT 1 / CAT 1(R) drivers accessing runway 3 vicinity shall:

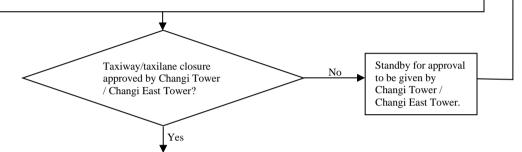
- check that the two (2) yellow flashing lights on their rovers are serviceable before entering the runway 3 vicinity.
- · check the serviceability of the radio set by establishing a comms check with Changi Apron at least once a day at the start of the shift.
- check the serviceability of the transponder by observing that the green LED is blinking (2 times per sec).
- contact Changi Tower/Changi East Tower through radio set on the frequency listed in Airside Works Procedure Manual Procedure 1, before the
  planned runway access. Please refer to the document on "CAT1 Airside Driving Theory Handbook" Standard Phraseology for further details.
- shall ensure that RT set had been tuned and RT set shall be clearly labelled to indicate Ground Frequency and Runway Frequency.
- only enter the runway upon receiving clear approval from Changi Tower/Changi East Tower and the stop bar lights are not illuminated. If in doubt, read back the instructions or clarify with Changi Tower.



# PROCEDURE 4: CLOSING OF TAXIWAY/TAXILANE FOR THREE (3) DAYS OR LESS

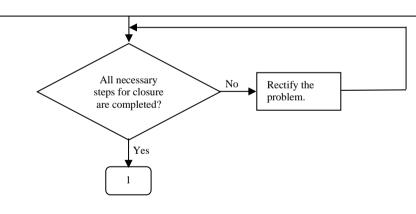
The Airside Safety Inspection Teams/Airfield Lighting Shift Team/CAG Project Officer/authorised RTO under the direction of CAG Project Officer shall

- check that the two (2) yellow flashing lights on their rovers are serviceable before entering any apron or taxiway/taxilane en-route to the closed taxiway/taxilane.
- check the serviceability of the radio set by establishing a comms check with Changi Apron at least once a day at the start of the shift.
- check the serviceability of the transponder by observing that the green LED is blinking (2 times per sec).
- contact Changi Tower / Changi East Tower through radio set (121.9 MHz / 119.675 MHz) before the start of the planned taxiway/taxilane closure period to get approval to close the taxiway/taxilane. Please refer to the document on "CAT1 Airside Driving Theory Handbook" Standard Phraseology for further details.
- only enter the Taxiway/taxilane upon receiving clear approval from Changi Tower / Changi East Tower and to read back the instructions and to clarify with Changi Tower / Changi East Tower if in doubt.



The Airside Safety Inspection Teams/Airfield Lighting Shift Team/CAG Project Officer/authorised RTO under the direction of CAG Project Officer shall:

demarcate the closure area by deploying obstruction marker boards with lights meeting CAAS Manual of Aerodrome Standards across the taxiway/taxilane centre lines leading to the closed area. These lighted marker boards shall be placed at least 51 metres^ away from the operational taxiway centre line and before the stopbar intended to hold aircraft going towards the operational taxiway, without infringing into any neighbouring operational taxiway/taxilane/strip; and
 request FMC or Changi Tower / Changi East Tower to switch off the taxiway lights leading into the closed taxiway/taxilane;



^ The minimum clearance from taxiway may be less than 51 metres based on the separation distances stated in paragraph 1.2 of Section C of CAG AOS requirements.

All work parties shall commence maintenance/project works.

- escort not more than 2 other vehicles (including heavy machineries and premix trucks) to the closed taxiway/taxilane after getting clearance from Changi Tower / Changi East Tower, where needed;
- ensure that the active taxiways/taxilanes used by the construction vehicles en-route to the closed taxiways/taxilanes are kept clean at all times;
- ensure no movement of heavy machineries, premix trucks and vehicles between 2 parked aircraft.
- carry out inspection of the lights mounted on the obstruction marker boards at the end of the workday before sunset or before sunset for work timing after 1900 hrs and record the status in an appropriate checklist. Where lights are found to be blown or unserviceable, they shall be replaced immediately.

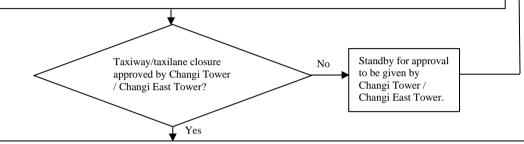
The Airside Safety Inspection Teams/Airfield Lighting Shift Team/CAG Project Officer/authorised RTO under the direction of CAG Project Officer are required to liaise closely with all contractors working within the taxiway/taxilane to monitor their access and progress of work. The team shall also be on radio alert and respond to Changi Tower / Changi East Tower's instructions throughout the taxiway/taxilane closure (e.g. for emergency opening of the taxiway/taxilane). At no time shall unmanned machinery be parked on the taxiway/taxilane.



## PROCEDURE 5: CLOSING OF TAXIWAY/TAXILANE FOR MORE THAN THREE (3) DAYS

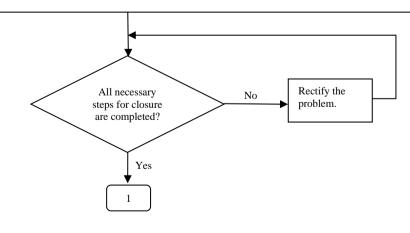
The Airside Safety Inspection Teams/Airfield Lighting Shift Team/CAG Project Officer/authorised RTO under the direction of CAG Project Officer shall

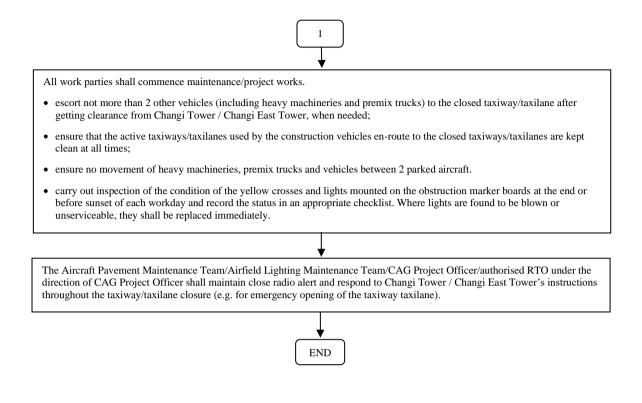
- check that the two (2) yellow flashing lights on their rovers are serviceable before entering any apron or taxiway/taxilane enroute to the closed taxiway/taxilane.
- check the serviceability of the radio set by establishing a comms check with Changi Apron at least once a day at the start of the shift.
- check the serviceability of the transponder by observing that the green LED is blinking (2 times per sec).
- contact Changi Tower/Changi East Tower through radio set (121.9 MHz/119.675 MHz) before the start of the planned taxiway/taxilane closure period to get approval to close the taxiway/taxilane. Please refer to the document on "CAT1 Airside Driving Theory Handbook" Standard Phraseology for further details.
- only enter the Taxiway/taxilane upon receiving clear approval from Changi Tower/Changi East Tower and to read back the
  instructions and to clarify with Changi Tower/Changi East Tower if in doubt.



The Airside Safety Inspection Teams/Airfield Lighting Shift Team/CAG Project Officer/authorised RTO under the direction of CAG Project Officer shall:

- request FMC or Changi Tower/Changi East Tower to switch off the taxiway lights leading into and within the closed taxiway/taxilane;
- ensure that a yellow cross meeting CAAS Manual of Aerodrome Standards is placed at the beginning and end of the closed/unfinished taxiway/taxilane. The yellow cross shall either be painted on the taxiway/taxilane pavement or made of reflective material which is properly pasted onto the taxiway/taxilane pavement to prevent it being blown away;
- ensure that obstruction marker boards with lights meeting CAAS Manual of Aerodrome Standards attached are placed at 3 metres
  interval across the entry to the closed/unfinished taxiway/taxilane and weighted down. These lighted marker boards shall be placed at
  least 51 metres^ away from the operational taxiway centre line and before the stopbar intended to hold aircraft going towards the
  operational taxiway, without infringing into any neighbouring operational taxiway/taxilane. The lights shall consist of a 50-50 mix of types that
  can be runs on two different powerful sources (e.g. conventional electrical, generator, solar or battery operated);
- ensure that taxiway side strip markings are painted across the entrance to the closed/unfinished taxiway/taxilane;
- lead in lines should be blacken for closure more than 3 days, but less than 3 months;
- guidance sign should be masked for closure more than 3 days;
- for prolonged closure > 3 months, taxiway and/or aircraft stand markings shall be grinded off;
- ensure that blue retro-reflective markers are installed at 60 metres interval or lesser as directed by CAG across the entrance to the closed/unfinished taxiway/taxilane;
- ensure that all taxiway/taxilane centre line and edge light circuits leading into the closed taxiway/taxilane are isolated and FMC and CAG Officer-in-charge of Airfield Lighting Control System (ALCS) is kept informed of the isolated circuits through an official memo;
- shall inform the CAG Officer-in-charge of CAAS Officer-in-charge of Advance Surface Movement Guidance Control System (A-SMGCS) to modify the Taxiway Control Panel (TCP) interface to reflect the closed taxiway/taxilane;





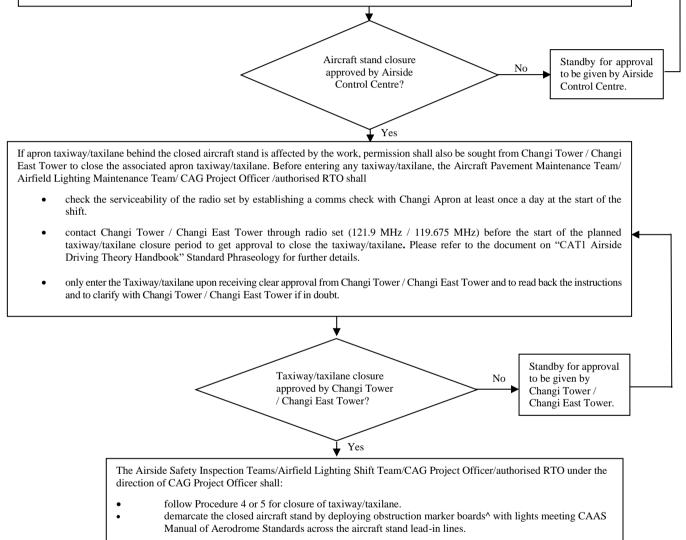
^ The minimum clearance from taxiway may be less than 51 metres based on the separation distances stated in paragraph 1.2 of Section C of CAG AOS requirements.

## PROCEDURE 6: CLOSING OF AIRCRAFT STAND TO CARRY OUT APRON PAVEMENT MAINTENANCE/PROJECT WORK

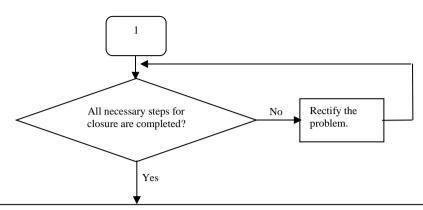
The Airside Safety Inspection Teams/Airfield Lighting Shift Team/CAG Project Officer/authorised RTO under the direction of CAG Project Officer shall

- contact Airside Control Centre (6541 2148/6541 2258) through handphone 30 minutes before the start of the planned aircraft stand closure
  period to get approval to close the aircraft stand to carry out maintenance/project work.
- check that the two (2) yellow flashing lights on their rovers are serviceable before entering any apron or taxiway/taxilane en-route to the closed aircraft stand.
- check the serviceability of the transponder by observing that the green LED is blinking (2 times per sec).

\*CAG Project / Maintenance officer is to ensure that CAFHI had been consulted prior to commencement of any works within the aircraft stand



Version 24/2021 (dated 12 November 2021)



All work parties shall commence maintenance/project works.

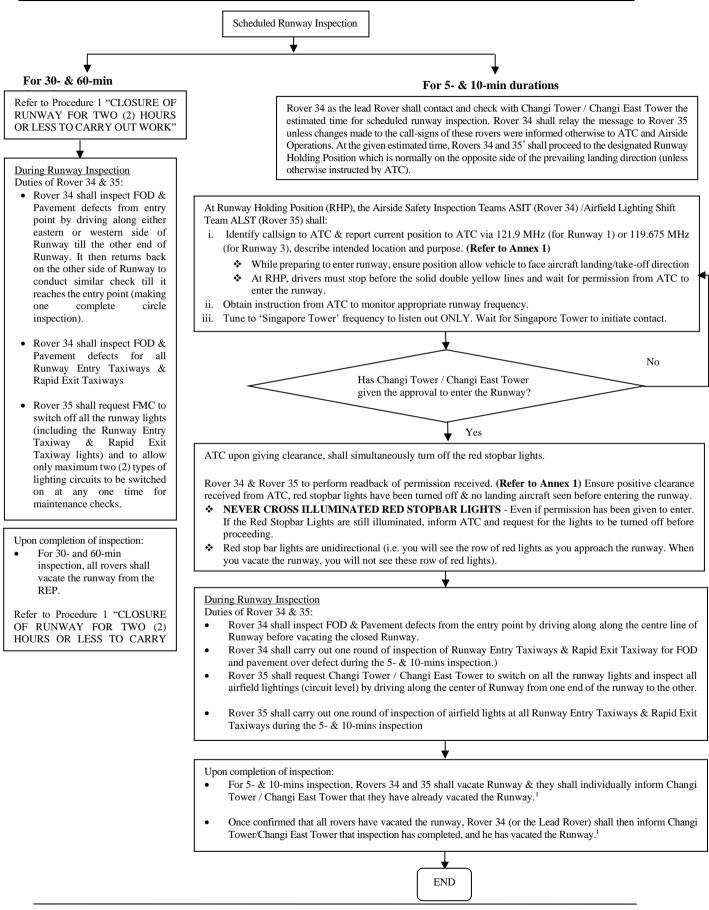
- escort not more than 2 other vehicles (including heavy machineries and premix trucks) to the closed aircraft stand after getting clearance from Changi Tower / Changi East Tower where needed (if crossing of taxiway is required). As far as possible, the access of these heavy machineries and premix trucks to the closed aircraft stand shall be via apron service roadway.
- No movement of heavy machineries, premix trucks and vehicles shall be allowed between 2 parked aircraft.
- carry out inspection of the lights mounted on the obstruction marker boards at the end or before sunset of each workday and record the status in an appropriate checklist. Where lights are found to be blown or unserviceable, they shall be replaced immediately.

The Airside Safety Inspection Team/Airfield Lighting Shift Team/CAG Project Officer/authorised RTO under the direction of CAG Project Officer are required to liaise closely with all contractors working within the aircraft stand/apron taxiway/taxilane to monitor their access and progress of work. The Inspection Team shall also be on radio alert and respond to Airside Control Centre and Changi Tower / Changi East Tower's instructions throughout the aircraft stand/apron taxiway/taxilane closure (e.g. for emergency opening of the aircraft stand/apron taxiway/taxilane). At no time shall unmanned machinery be parked on the aircraft stand/apron taxiway/taxilane.



^ Aircraft stand closure for 3 days or less, a single marker board with red obstacle lights on each end shall be placed at the aircraft stand centre line during works to denote stand closed for works (e.g. maintenance works).

### **PROCEDURE 7: CONDUCTING RUNWAY SCHEDULED INSPECTIONS**



ANNEX	1:

RT script for vehicles entering via runway holding position (RHP) for runway inspection:

ENTERING RUNWAY FOR RUNWAY INSPECTION			
Frequency		RT Script	
<b>121.9 MHz</b> (CHANGI	ROVER	CHANGI TOWER / CHANGI EAST TOWER, <rover callsign=""></rover>	
TOWER	ATC	<rover callsign="">, CHANGI TOWER / CHANGI EAST TOWER</rover>	
GROUND UTILITY FREQUENCY)	ROVER	CHANGI TOWER / CHANGI EAST TOWER, < <b>ROVER CALLSIGN&gt;</b> AT <b><runway holding="" point=""></runway></b> , STANDING BY FOR RUNWAY <b><designator></designator></b> INSPECTION	
<b>119.675 MHz</b> (CHANGI EAST TOWER	ATC	< <b>ROVER CALLSIGN&gt;</b> , MONITOR SINGAPORE TOWER ON <b><runway< b=""> <b>FREQUENCY&gt;</b></runway<></b>	
GROUND UTILITY FREQUENCY)	ROVER	CHANGI TOWER / CHANGI EAST TOWER, <rover callsign="">, MONITOR SINGAPORE TOWER ON <runway FREQUENCY&gt;</runway </rover>	
	ENTERIN	NG RUNWAY	
	ATC	< <b>ROVER CALLSIGN&gt;</b> , SINGAPORE TOWER ENTER RUNWAY <b><designator></designator></b> via <b><runway holding="" point=""></runway></b>	
118.6 MHz (RUNWAY 1) 118.25MHz	ROVER	<b>ROVER CALLSIGN&gt;</b> , ENTER RUNWAY <b>DESIGNATOR&gt;</b> via <b>RUNWAY HOLDING POINT&gt;</b> [In vehicle: <ul> <li>Driver &amp; buddy eyeball red stop bar turned off. Buddy verbalise to driver "<b>Red stop</b> bar turned off"</li> <li>Driver to cross check &amp; verbalise "<b>Red stop bar turned off</b>"]</li> </ul>	
(RUNWAY 2)	VACATIN	NG RUNWAY	
131.4MHz	ROVER	SINGAPORE TOWER, <b><rover callsign=""></rover></b>	
(RUNWAY 3)	ATC	<rover callsign="">, SINGAPORE</rover>	
	ROVER	SINGAPORE TOWER, <b><rover callsign=""></rover></b> , VACATED RUNWAY <b><designator></designator></b> via <b>&lt;*RUNWAY HOLDING POINT&gt;</b> <i>*Rover to inform ATC which RET was taken to exit from the runway.</i>	
	ATC	<rover callsign="">, ROGER</rover>	

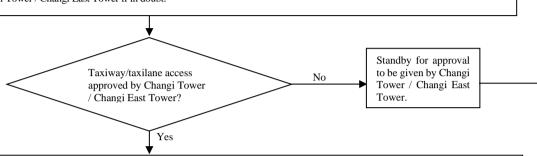
#### Additional Note:

- 1. All rovers entering maneuvering shall:
  - check that the two (2) yellow flashing lights on their rovers are serviceable before entering the runway. For night inspection, the spotlights and headlights shall also be switched on before commencing the inspection.
  - check the serviceability of the radio set by establishing a comms check with Changi Apron at least once a day at the start of the shift.
  - check the serviceability of the transponder by observing that the green LED is blinking (2 times per sec).
  - contact Changi Tower / Changi East Tower through radio set on the frequency listed in Airside Works Procedure Manual Procedure 1, individually before the scheduled runway inspection timeslot to get approval to enter the runway for inspection. Please refer to the document on "CAT1 Airside Driving Theory Handbook" Standard Phraseology for further details.
  - only enter the Runway upon receiving clear approval from Changi Tower / Changi East Tower and the stop bar lights are not illuminated. If in doubt, read back the instructions or clarify with Changi Tower / Changi East Tower.
- 2. Rover 34 shall:
  - (a) keep records of FOD, pavement defect(s) and any abnormalities found, all rovers entering the runway including details such as rover call signs, nature and location of work, person-in-charge, handphone number, manpower strength, estimated time of completion of work etc; runway closing and opening times for inspection; weather condition, surface condition and landing direction in the Runway Daily Inspection Report.
  - (b) arrange with pavement repair team to repair any pothole(s) found during runway inspection.
  - (c) activate CAG Airside Ops through FMC for carrying out friction test if fuel or hydraulic leakage is detected on the runway.
- Depending on the extent of the leakage, the ASIT shall make an assessment on the risk to re-open the runway without first conducting a friction test. An example of risk which can be mitigated without first conducting a friction test is when a spillage is localized in an area and has been thoroughly cleaned up. If in doubt, the ASIT shall still take the safer approach to activate CAG Airside Ops to conduct a friction test before re-opening the runway. For aircraft accident, a friction test shall be carried out. If after conducting the friction test and the result shows that the friction level along any 100m section is measured to be 0.34 or less at test speed of 95km/h or to be at 0.50 or less at test speed of 65km/h, the ASIT shall notify the Airside Duty Manager and inform Team Leader of E&D Airfield Systems, Pavement Section to take immediate action to arrange for the removal of rubber deposits.
- 3. Rover 34 shall report any FOD or pavement defect(s) found, and record in the Runway Daily Inspection Report.
- 4. Rover 35 shall record unserviceable airfield lightings and arrange to replace those unserviceable lightings during the 6-hour maintenance closure.
- 5. Inform CAG of any rovers who have requested to enter the runway without giving notification to Rover 34 in advance.
- For the 5- and 10-mins inspections, apart from Rovers 34 and 35, no other rovers/vehicles are allowed to enter the runway.
   For the 30- and 60-mins inspection, all vehicles entering closed runway shall inform CAG REP Officer of the works that they intend to carry out and the location of the work.
- 8. Please refer to AIP Singapore / AIP Sup, WSSS Section AD 2.12 and/or NOTAMs for details on the runway inspection timing.
- 9. ATC shall be consulted for interim arrangements that may deviate from the AIP, AIP Sup and NOTAMs or this procedure.

## PROCEDURE 8: CONDUCTING TAXIWAY/TAXILANE DAILY INSPECTION AND GENERAL MAINTENANCE CHECK

The Airside Safety Inspection Teams and Airfield Lighting Shift Team shall

- check that the two (2) yellow flashing lights on their rovers are serviceable before entering the Taxiway/taxilane. For night inspection, the spotlights and headlights shall also be switched on before commencing the inspection.
- check the serviceability of the radio set by establishing a comms check with Changi Apron at least once a day at the start of the shift.
  check the serviceability of the transponder by observing that the green LED is blinking (2 times per sec).
- contact Changi Tower / Changi East Tower through radio set (121.9 MHz / 119.675 MHz) to get approval to enter the taxiway/taxilane
- for inspection. Please refer to the document on "CAT1 Airside Driving Theory Handbook" Standard Phraseology for further details.
  only enter the Taxiway/taxilane upon receiving clear approval from Changi Tower / Changi East Tower and to read back the instructions and to clarify with Changi Tower / Changi East Tower if in doubt.



The Airside Safety Inspection Teams shall:

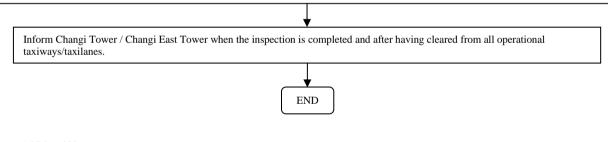
• check the taxiway/taxilane for FOD and conduct taxiway/taxilane pavement inspection.

Safety: The Inspection Team shall look out and give way to aircraft (by keeping at least 51m away from the taxiing centre line) when carrying out the inspection.

The Airfield Lighting Shift Team shall:

- request FMC or Changi Tower / Changi East Tower to switch on all the taxiway lights for inspection (applicable only in the day). Stop bar lights shall only be switched on when the inspection team is in the immediate vicinity of these lights and shall be switched off immediately after checking so that it will not interfere with live taxiing operations;
- conduct taxiway lighting inspection; and
- conduct taxiway guidance sign inspection (applicable only for night inspection).

Safety: The Shift Team shall always look out and give way to aircraft when carrying out the inspection.



Additional Note:

- (a) All blown taxiway guidance sign tubes shall be replaced immediately when spotted.
- (b) All FOD, fuel/hydraulic spillage, unserviceable obstruction lights, pavement/marking defects, obstructions infringing the taxiway strip shall be recorded in the Taxiway Daily Inspection Report.

### PROCEDURE 9: CONDUCTING AIRCRAFT STAND DAILY INSPECTION AND GENERAL MAINTENANCE CHECK

The Airside Safety Inspection Teams shall:

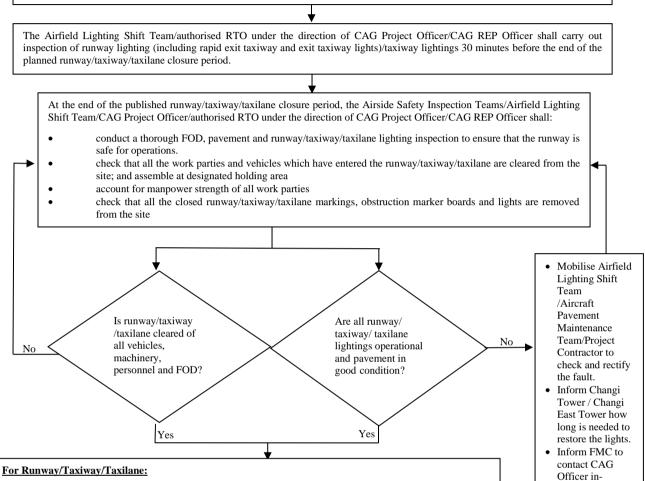
- check that the two (2) yellow flashing lights on their rovers are serviceable before entering any aircraft stand.
- check the serviceability of the transponder by observing that the green LED is blinking. (2 times per sec)
- check the serviceability of the radio set by establishing a comms check with Changi Apron if access to aircraft stand via taxiway/taxilane is needed
- contact Changi Tower / Changi East Tower through radio set (121.9 MHz / 119.675 MHz) to seek approval if access to aircraft stand via taxiway/taxilane is needed. Please refer to the document on "CAT1 Airside Driving Theory Handbook" Standard Phraseology for further details.
- only enter the taxiway/taxilane upon receiving clear approval from Changi Tower / Changi East Tower and to read back the instructions and to clarify with Changi Tower / Changi East Tower if in doubt.
- check the aircraft stand for FOD; and
- conduct rigid pavement inspection, including the condition of non roc drain gratings.

Safety:	1) The Inspection Team shall always look out and give way to aircraft taxiing and pushing back when carrying out the inspection.
	2) The inspection team shall not travel in between two aircrafts all times.
	3) Wherever possible, the inspection team shall avoid the use of secondary road.



## PROCEDURE 10: NORMAL OPENING OF RUNWAY/TAXIWAY/TAXILANE CLOSURE

The Airside Safety Inspection Teams/Airfield Lighting Shift Team/authorised RTO under the direction of CAG Project Officer/CAG REP Officer shall ensure that all the work parties target to finish their work and clear from the runway/taxiway/taxilane at least 30min before the end of the planned runway/taxiway/taxilane closure period.



Contact Changi Tower (121.9MHz) or Changi East Tower (119.675MHz) through radio set. The phraseology to be used shall be "Changi Tower / Changi East Tower, I have checked that all work parties, machines and equipment have vacated from the runway/taxiway/taxilane and the area is free of FOD and the pavement and airfield lightings are in good and serviceable condition."

#### For Runway:

Work parties to report to CAG REP Officer to sign-out from REP & return all vehicles/machinery tags. Refer to Procedure 2 for procedure on Runway re-opening.



charge.

#### **PROCEDURE 11: EMERGENCY OPENING OF RUNWAY/TAXIWAY/TAXILANE CLOSURE**

Changi Tower contacts\_the CAG REP Officer, the Airside Safety Inspection Teams/Airfield Lighting Shift Team/CAG Project Officer /authorised RTO under the direction of CAG Project Officer to request for emergency opening of the closed runway/taxiway/taxilane.

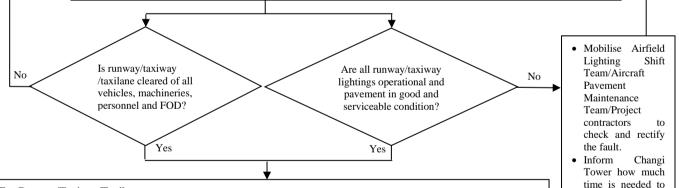
The CAG REP Officer, Airside Safety Inspection Teams/Airfield Lighting Shift Team/CAG Project Officer /authorised RTO under the direction of CAG Project Officer shall immediately inform all parties on the runway/taxiway/taxilane to prepare the runway/taxiway/taxilane for emergency opening within the time stipulated below as informed by Changi Tower / Changi East Tower. If the runway/taxiway/taxilane cannot be re-opened within the stipulated period, the Airside Safety Inspection Teams/Airfield Lighting Shift Team shall inform Changi Tower / Changi East Tower, CAG REP Officer in advance and the CAG Team Leader in-charge of aircraft pavement and AFL.

Closure time	Evacuation time
Less than or Equal to 30 minutes (i.e. time-limited works)	5 minutes
More than 30 minutes	30 minutes

The Airside Safety Inspection Teams/Airfield Lighting Shift Team/CAG Project Officer/authorised RTO under the direction of CAG Project Officer/CAG REP Officer shall:

- notify CAG REP Officer (for runway only).
- check that all openings on pavement and trenches are covered up; .
- check that all the work parties and vehicles which have entered the runway/taxiway/taxilane are cleared from the site; and assemble at designated holding area
- check that all loose excavation on turf areas within the runway/taxiway strip is properly compacted;
- check that all the closed runway/taxiway/taxilane markings obstruction marker boards and lights, are removed from the site:
- conduct a thorough FOD, pavement and runway/taxiway/taxilane lightings inspection to ensure that the runway/taxiway/taxilane is safe for operations.
- account for manpower strength of all parties.

All work parties' supervisors shall wait at the holding area until clearance is given by the Airside Safety Inspection Teams which are applicable for runway closure.



For Runway/Taxiway/Taxilane:

Contact Changi Tower (121.9MHz) or Changi East Tower (119.675MHz) through radio set. The phraseology to be used shall be "Changi Tower / Changi East Tower, I have checked that all work parties, machines and equipment have vacated from the runway/taxiway/taxilane and the area is free of FOD and the pavement and airfield lightings are in good and serviceable condition.".

#### For Runway:

Work parties to report to CAG REP Officer to sign-out from REP & return all vehicles/machinery tags. Refer to Procedure 2 for procedure on Runway re-opening.

#### Additional Note:

Unless approved by Changi Tower / Changi East Tower, all communications between the Airside Safety Inspection Teams/Airfield Lighting Shift Team/CAG Project Officer/authorised RTO under the direction of CAG Project Officer/CAG REP Officer and all work parties shall continue to be via handphones. To facilitate the opening of runway within the specified evacuation time, CAG REP Officer may seek the approval from Changi Tower / Changi East Tower to use radio set (121.9 MHz / 119.675 MHz) in addition to using handphones for communications. This procedure shall be read in tandem with Airside Operations SOP for emergency opening of runway. This procedure shall be read in tandem with Airside Operations SOP for emergency opening of runway.

restore the lights and repair

Officer-in-charge.

pavement. Inform FMC

contact

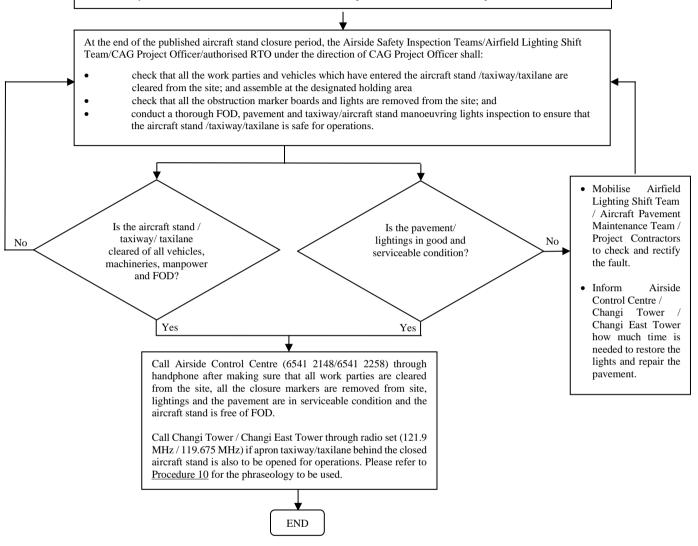
the

to

CAG

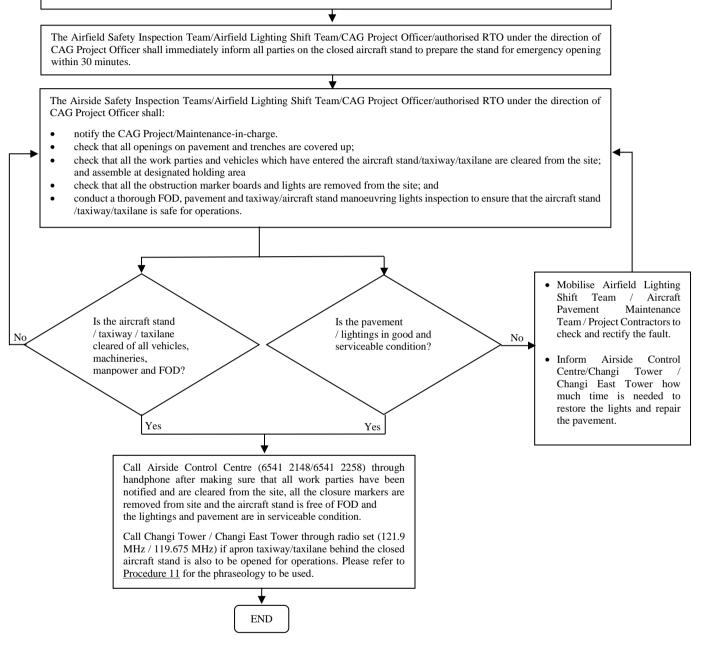
## PROCEDURE 12: NORMAL OPENING OF AIRCRAFT STAND CLOSURE

The Airside Safety Inspection Teams/Airfield Lighting Shift Team/CAG Project Officer/authorised RTO under the direction of CAG Project Officer shall ensure that all the work parties target to finish their work and clear from the aircraft stand/taxiway/taxilane at least 15 minutes before the end of the planned aircraft stand closure period.

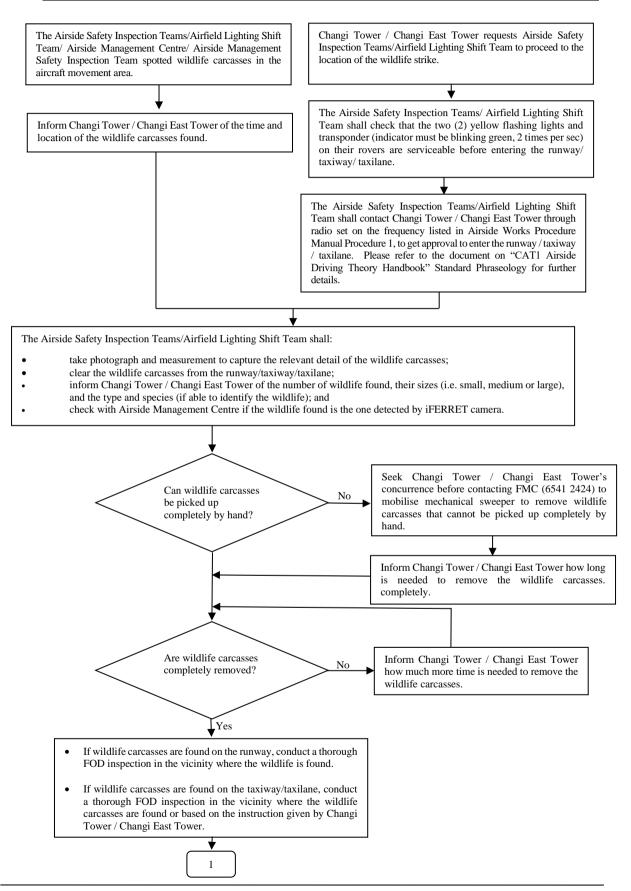


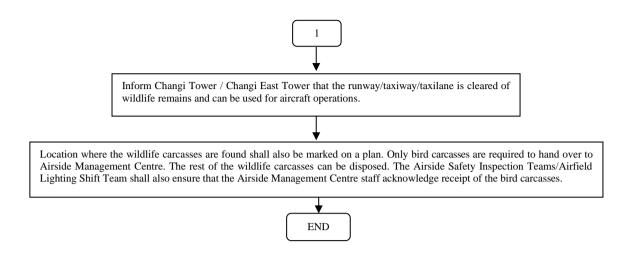
## PROCEDURE 13: EMERGENCY OPENING OF AIRCRAFT STAND CLOSURE

Airside Control Centre contacts the Airside Safety Inspection Teams/Airfield Lighting Shift Team/CAG Project Officer/authorised RTO under the direction of CAG Project Officer to request for emergency opening of aircraft stand.



#### PROCEDURE 14: RESPONSE TO WILDLIFE STRIKE INCIDENT

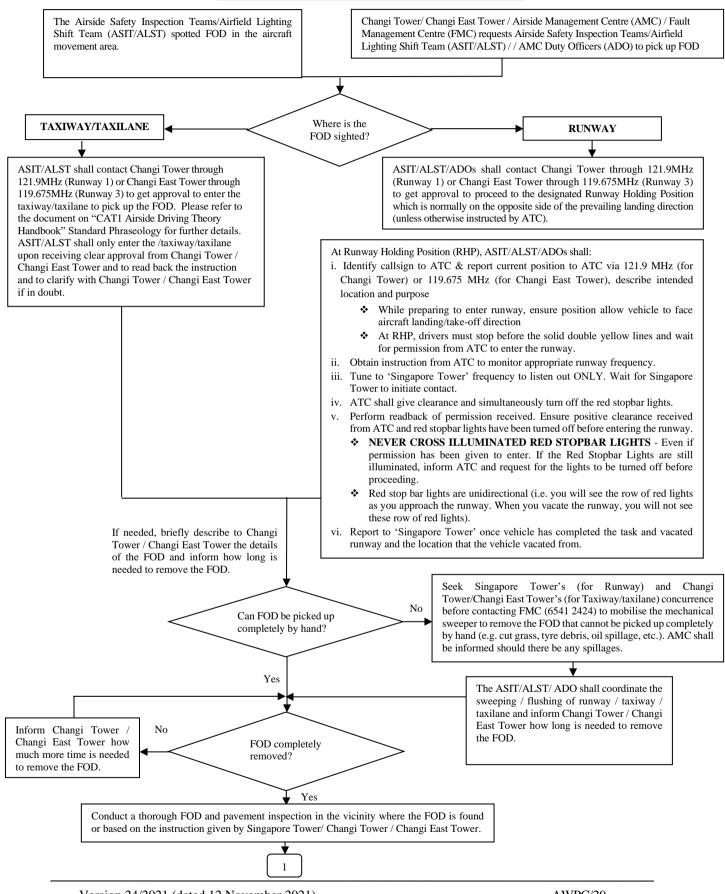


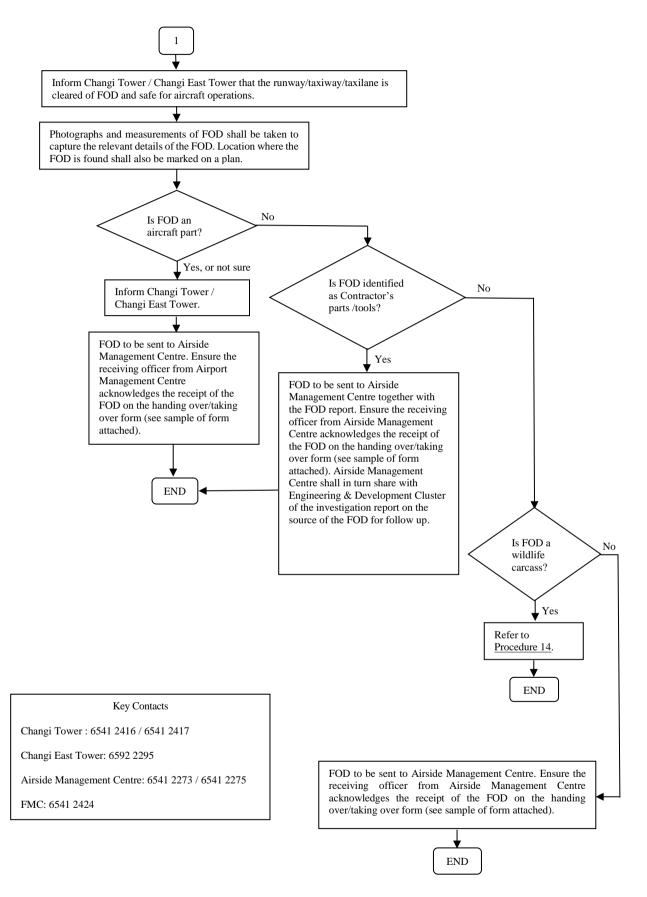


#### Additional Note:

- (a) All Personnel shall also be equipped with proper tools/PPE in handling and storing carcasses.
- (b) The Airside Safety Inspection Teams/Airfield Lighting Shift Team shall stop and look in both directions to make sure that there is no approaching aircraft in flight when at the junction of a taxiway/roadway leading to a runway. If need to, the vehicle shall be positioned at an angle that allows maximum visibility of both ends.
- (c) The Airside Safety Inspection Teams/Airfield Lighting Shift Team shall park the vehicle facing the landing end of the runway when picking up wildlife carcasses.

#### PROCEDURE 15: RESPONSE TO HANDLE FOD FOUND IN THE AIRCRAFT MANOEUVRING AREA





#### Additional Note:

- (a) The ASIT / ALST / ADO shall stop and look in both directions to make sure that there is no approaching aircraft in flight when at the junction of a taxiway/roadway leading to a runway. If need to, the vehicle shall be positioned at an angle that allows maximum visibility of both ends."
- (b) The ASIT / ALST / ADO shall park the vehicle facing the landing end of the runway when picking up FOD.
- (c) All rovers entering maneuvering area shall:
  - check that the two (2) yellow flashing lights on their rovers are serviceable before entering the runway. For night inspection, the spotlights and headlights shall also be switched on before commencing the inspection.
  - check the serviceability of the radio set by establishing a comms check with Changi Apron at least once a day at the start of the shift.
  - check the serviceability of the transponder by observing that the green LED is blinking (2 times per sec).
  - contact Changi Tower / Changi East Tower through radio set on the frequency listed in Airside Works Procedure Manual Procedure 1, individually before the scheduled runway inspection timeslot to get approval to enter the runway for inspection. Please refer to the document on "CAT1 Airside Driving Theory Handbook" Standard Phraseology for further details.
  - only enter the Runway upon receiving clear approval from Changi Tower / Changi East Tower and the stop bar lights are not illuminated. If in doubt, read back the instructions or clarify with Changi Tower / Changi East Tower.

S/No.	Description

#### HANDING OVER / TAKING OVER FORM

I certify that the above items have been received by me.

I witness that the above items have been handed over to the recipient.

Name

Designation

Organisation

Signature

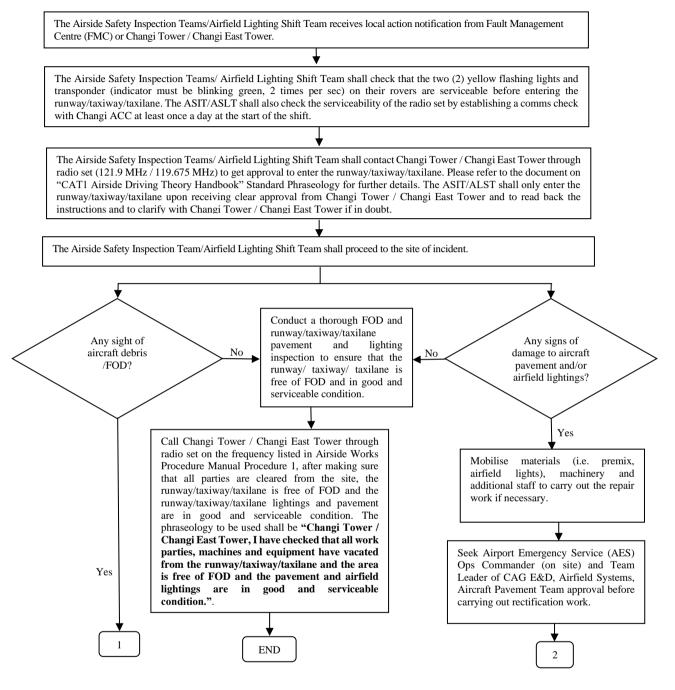
Name

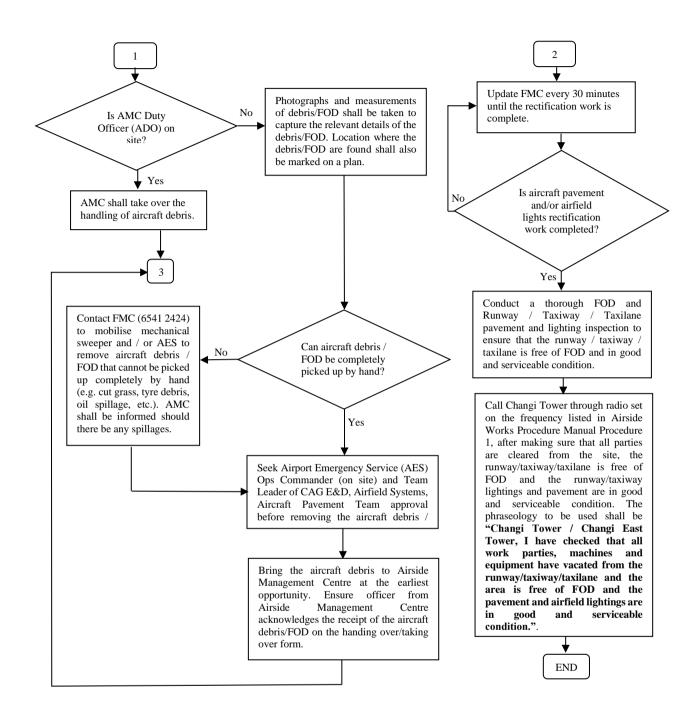
Designation

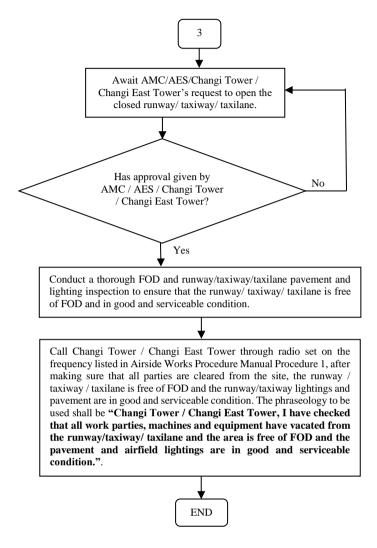
Organisation

Signature

## **PROCEDURE 16: RESPONSE TO LOCAL ACTION**







Additional Note:

The Airside Safety Inspection Teams shall activate the CAG Airside Ops to conduct friction test under the following scenarios:

i) Aircraft veered off /overshot the runway,

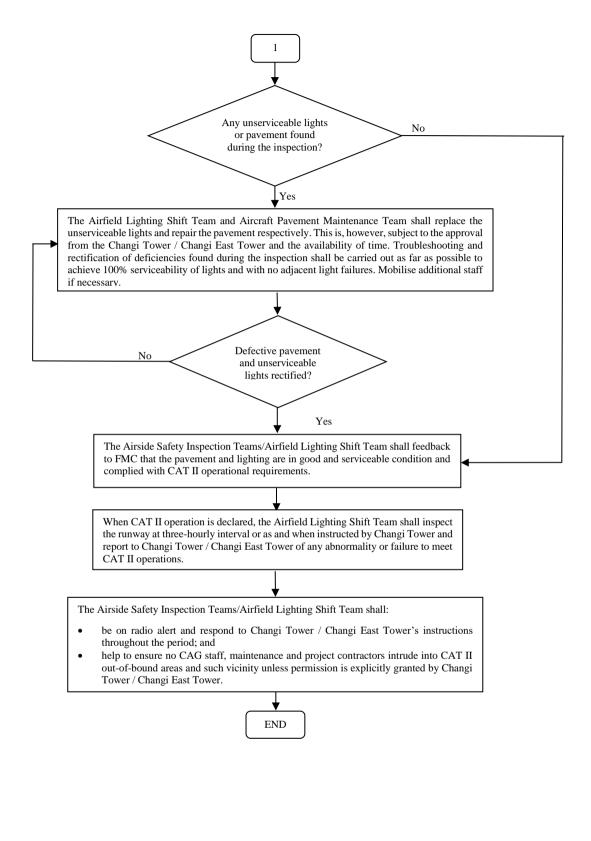
ii) Fuel or hydraulic leakage is detected on the runway,

iii) Aircraft skidding on the runway.

Depending on the extent of the leakage, the ASIT shall make an assessment on the risk to re-open the runway without first conducting a friction test. An example of risk which can be mitigated without first conducting a friction test is when a spillage is localized in an area and has been thoroughly cleaned up. If in doubt, the ASIT shall still take the safer approach to activate CAG Airside Ops to conduct a friction test before re-opening of the runway. For aircraft accident a friction shall be carried out. If after conducting the friction test and the result shows that the friction level along any 100m section is measured to be 0.34 or less at test speed of 95km/h or to be at 0.50 or less at test speed of 65km/h, the ASIT shall notify the Airside Duty Manager and inform the Team Leader of CAG E&D, Airfield Systems, Aircraft Pavement Team to take immediate action to arrange for the removal of rubber deposits.

## **PROCEDURE 17: RESPONSE TO CATEGORY II ILS OPERATION**

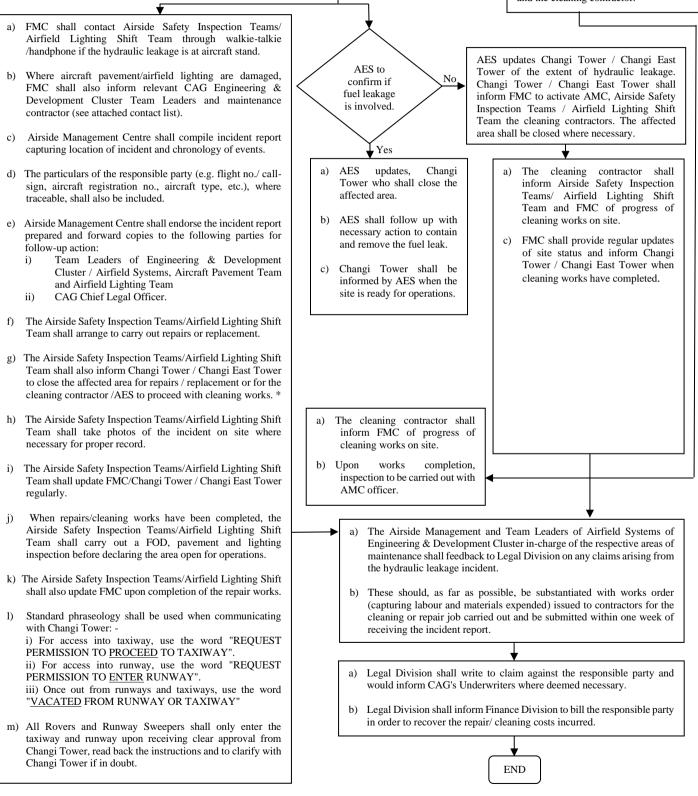
The Airside Safety Inspection Teams/Airfield Lighting Shift Team receives CAT II ILS operation notification from Fault Management Centre (FMC) or Changi Tower / Changi East Tower.
The Airside Safety Inspection Teams/Airfield Lighting Shift Team shall check that the two (2) yellow flashing lights and transponder (indicator must be blinking green, 2 times per sec) on their rovers are serviceable before entering the runway/taxiway/taxilane.
The Airside Safety Inspection Teams/Airfield Lighting Shift Team shall contact Changi Tower / Changi East Tower through radio set on the frequency listed in Airside Works Procedure Manual Procedure 1, to check which is the landing runway and get approval to enter that runway to carry out the inspection first, followed by the take-off runway. Please refer to the document on "CAT1 Airside Driving Theory Handbook" Standard Phraseology for further details. The ASIT/ALST shall only enter the runway upon receiving clear approval from Changi Tower / Changi East Tower and the stop bar lights are not illuminated. If in doubt, read back the instructions or clarify with Changi Tower / Changi East Tower.
The Airside Safety Inspection Teams and/or Airfield Lighting Shift Team shall proceed to check the pavement, approach and runway lights for the landing runway first before carrying out the same for the take-off runway. The Airside Safety Inspection Teams/Airfield Lighting Shift Team shall be given 20 to 30 minutes to complete inspection on one runway. The pavement and lighting inspections for all runways shall be completed within 1 hour upon FMC/Changi Tower notification. The following approach and runway lights shall be checked for its serviceability (as explained in Annex 1 attached) and the status recorded in the Airfield Lighting Inspection Checklist (see Annex 2): <ul> <li>approach lights;</li> <li>threshold lights;</li> <li>touchdown zone lights;</li> <li>runway centre line lights;</li> <li>runway end lights;</li> <li>runway end lights;</li> <li>runway edge lights; and</li> <li>Precision Approach Path Indicator (PAPI) lights.</li> </ul> <li>Following which, the Airside Safety Inspection Teams and/or Airfield Lighting Shift Team shall check for the serviceability of all the state of the serviceability of the serviceability of the serviceability of the serv</li>
the standby generator sets by asking Changi Tower Watch Manager to switch on from Changi Tower.
The Airside Safety Inspection Teams/Airfield Lighting Shift Team shall feedback to FMC on the condition of pavement, the standby generator sets, and the number of unserviceable lights based on the list above.



### PROCEDURE 18: RESPONSE TO LEAKAGE INCIDENT ON RUNWAY/TAXIWAY/TAXILANE/AIRCRAFT STAND / ROADWAY

For Runway/Taxiway/Taxilane: Changi Tower / Changi East Tower receives notification of aircraft hydraulic or fuel leakage and activates Airside Management Centre (AMC), AES, FMC and/or Airside Safety Inspection Teams/Airfield Lighting Shift Team to check the site.

For Aircraft Stand/Roadway: FMC receives notification of hydraulic spillage and activates Airside Management Centre (AMC) and the cleaning contractor.



\* For temporary closure purposes, the Airside Safety Inspection Teams/Airfield Lighting Shift Team shall carry a minimum of 4 sets of heavy-duty, rubber type cones, chequered flags and red fixed lights to demarcate the closed area.

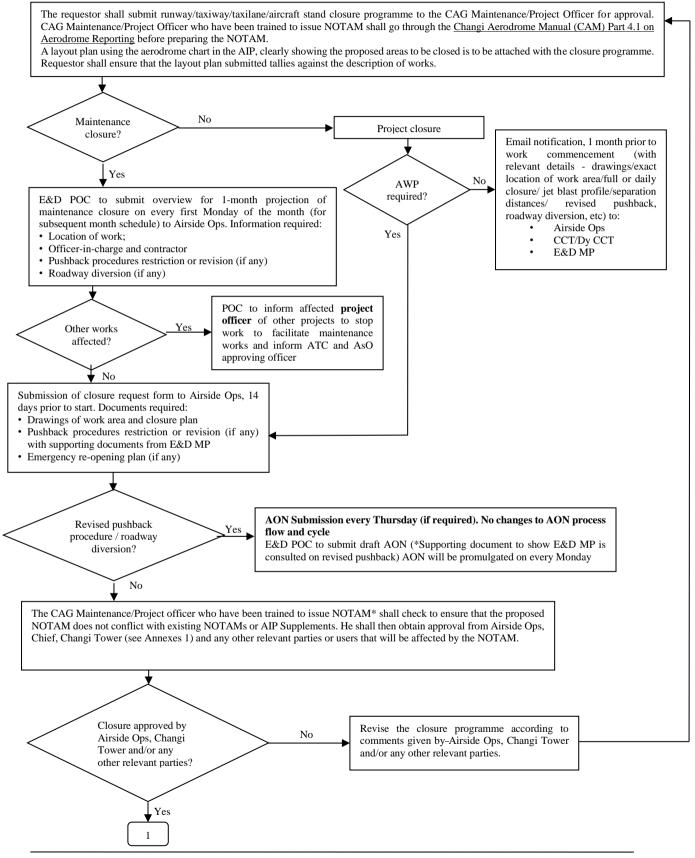
Additional Note: If there is hydraulic fluid leakage on the runway, friction test is required to be carried out.

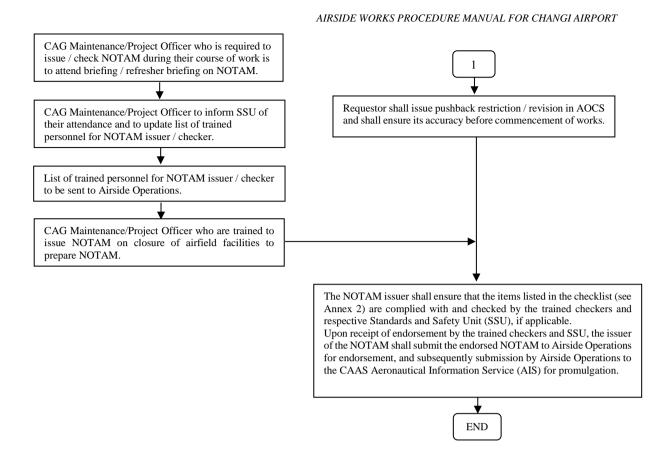
Depending on the extent of the leakage, the ASIT shall make an assessment on the risk to re-open the runway without first conducting a friction test. An example of risk which can be mitigated without first conducting a friction test is when a spillage is localized in area and has been thoroughly cleaned up. If in doubt, the ASIT should still take the safer approach to activate CAG Airside Ops to site to determine the need to conduct a friction test before re-opening of the runway. For aircraft accident a friction test shall be carried out. If after conducting the friction test and the result shows that the friction level along any 100m section is measured to be 0.34 or less at test speed of 95km/h or to be at 0.50 or less at test speed of 65km/h, the ASIT shall notify the Airside Duty Manager and inform the Team Leader of CAG E&D Airfield Systems, Aircraft Pavement Team to take immediate action to arrange for the removal of rubber deposits.

#### LIST OF CONTACT PERSONS FOR AIRCRAFT HYDRAULIC LEAKAGE INCIDENT ON RUNWAY/TAXIWAY/TAXILANE/AIRCRAFT STAND

igi Tower	
Duty Tower Watch Manager	Tel: 6541 2416/2417
ort Emergency Service (AES)	
Station 1 Watch Tower	Tel: 6541 2526
Station 2 Watch Tower	Tel: 6541 2544
Station 3	Tel: 6541 2531
Duty Supervisor	Tel: 6541 2424
de Ops	
Airside Control Centre (ACC)	Tel: 8533 4558 / 6541 2151
Airside Management Centre (AMC)	Tel: 6541 2273 / 2275
Engineering & Development Cluster	
Team Leader, Airfield Systems, Aircraft Pavement Team	HP: 9731 0223
Team Leader, Airfield Lighting Team	HP: 9457 7373
Thiam Maintenance Pte Ltd	
Contractor's Manager	HP: 9299 7687
	ort Emergency Service (AES)         Station 1 Watch Tower         Station 2 Watch Tower         Station 3         Duty Supervisor         de Ops         Airside Control Centre (ACC)         Airside Management Centre (AMC)         Engineering & Development Cluster         Team Leader, Airfield Systems, Aircraft Pavement Team         Team Leader, Airfield Lighting Team         ETHAM Maintenance Pte Ltd

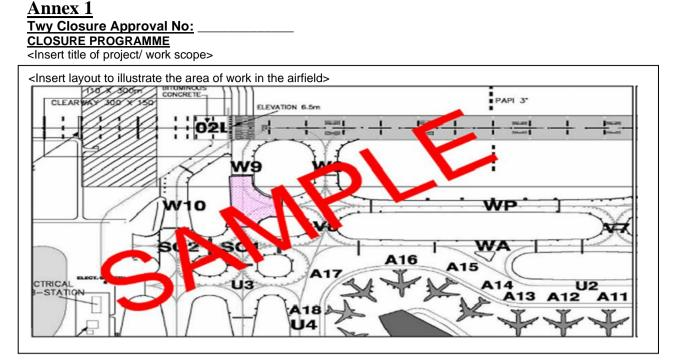
## PROCEDURE 19: APPLYING RUNWAY/TAXIWAY/TAXILANE/ AIRCRAFT STAND CLOSURE TO CARRY OUT MAINTENANCE/PROJECT WORK





Additional Notes:

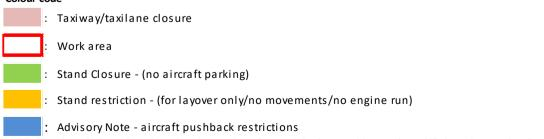
- (a) Approval from Changi Tower is not required for closure of aircraft stand (i.e. provided that no runway/taxiway/taxilane is required).
- (b) Application for stand closure is via online gate closure portal <u>at least 10 working days</u> before the proposed date of closure. Submission not fulfilling the required lead time requirement via the portal will be evaluated on a case-by-case basis.



For clarification, please call handphone: CAG (Project officer): \_\_\_\_\_ / Rover \_\_\_\_\_

LEGEND	GEND CLOSURE LOCATION		DATE	TIME (L/T)	REMARKS (FULL/DAILY)	
Demos (a. I.D.						
Requested B	y:	Supported By:		Approved By:		
(Compa	any)	CAG Engineering &		(Runway & Taxiway/Taxilane Only)		
		Relevan	t Group	Chief Changi Tower (WEST)	SVP, Airside Ops	
				Teo Tian Hong	Ling Ming Koon	
(Name)		(Name)		(Name)	(Name)	
(Signature	& Date)	(Signatur	e & Date)	(Signature & Date)	(Signature & Date)	

Colour code



NOTE: The description of work under closure location and the inserted layout (use AIP Aerodrome chart) must tally, and NOTAM accordingly

File Reference:

## CHECKLIST FOR NOTAM / AIP SUPPLEMENT / AIP AMENDMENT / AERONAUTICAL INFORMATION CIRCULAR PROMULGATION

**Project Title:** 

**Requesting Section:** 

Work Location:

	Before Promulgation				
S/No	Item	Please Circle / Respond			
1	Have you checked whether the aeronautical data and information of the draft NOTAM / AIP Supplement / AIP Amendment / Aeronautical Information Circular impacts safety and efficiency of the airside's operations (eg. runway closure, longer taxiing route, pushback restriction/revision, obstacles, etc.)?	Yes / No / N.A.			
2	Have mitigation measures for the impact on safety of operations in the airside, arising from the NOTAM / AIP Supplement / AIP Amendment / Aeronautical Information Circular, been reviewed and fully endorsed in the form of a risk assessment?	Yes / No / N.A.			
3	Have you ensured that the necessary safety provisions (e.g. visual aids, closure markings / markers, obstacle lights, etc.) will be in place on site to support the NOTAM / AIP Supplement / AIP Amendment / Aeronautical Information Circular?	Yes / No / N.A.			
4	Have you consulted Changi Tower / Airside Operations / relevant AIP Subject Owner(s) on the proposed changes / activities before drafting the NOTAM / AIP Supplement / AIP Amendment / Aeronautical Information Circular?	Yes / No / N.A.			
5	Have you checked that the aeronautical data and information of the draft NOTAM / AIP Supplement / AIP Amendment / Aeronautical Information Circular in association with the proposed changes /				
6	6 Have you checked that the phrasing of the aeronautical data and information of the draft NOTAM / AIP Supplement / AIP Amendment / Aeronautical Information Circular is accurate and complete?				
	Designation of officer assigned to check the site when the M / AIP Supplement / AIP Amendment is effected				
Contact	Number				

#### Issuer of NOTAM/AIP Supplement/AIP Amendment:

Checker of NOTAM/AIP Supplement/AIP Amendment:

Name / Designation

Signature / Date

Name / Designation

Signature / Date

Checked by SSU:

Name / Designation

Signature / Date

	After Promulgation							
1	Have you checked that the promulgated NOTAM / AIP Supplement / AIP Amendment / Aeronautical Information Circular is correct?	Yes						
2	Have you provided the NOTAM / AIP Supplement / AIP Amendment / Aeronautical Information Circular reference number and attached it with this Checklist as a supporting document?	Yes Ref No:						
If your a	If your answer to any of the above items is "No", please give the reason(s) below: -							

Issuer of NOTAM/AIP Supplement/AIP Amendment:

Checker of NOTAM/AIP Supplement/AIP Amendment:

Name / Designation

Signature / Date

Name / Designation

#### Note:

- 1. For content of NOTAM which takes effect less than 1 day, the issuer of NOTAM shall inform Airside Safety Inspection Team (Changi) / Aircraft Pavement & Airfield Lighting Inspection Teams (Seletar) via phone and fax immediately after the NOTAM is promulgated.
- 2. Only those officers have been trained can issue NOTAM.
- 3. The checker of NOTAM/AIP Supplement/AIP Amendment shall be officers who have undergone training.
- 4. The checker of the NOTAM/AIP Supplement/AIP Amendment cannot be the issuer of the same NOTAM/AIP Supplement/AIP Amendment.
- 5. NOTAM / AIP Supplement / AIP Amendment Promulgation Form must be attached to this checklist.
- 6. NOTAM / AIP Supplement / AIP Amendment Promulgation Form shall be checked by the respective SSU before submission.
- 7. Project officers shall consult Airside Ops, prepare AIP and all the necessary supporting documents, and submit to Airside Ops within the publication timeline as stipulated in Changi Aerodrome Manual. Airside Ops shall be responsible for the final submission to CAAS, AIS.
- For NOTAM promulgation only Maintenance works carried out by Team Leaders of E&D Airfield Systems, Pavement section and AFL section need not be endorsed by SSU. However, the issuer has to complete the checklist before sending the NOTAM to CAAS AIS and ASIT (Changi) / Aircraft Pavement & Airfield Lighting Inspection Teams (Seletar).

## PROCEDURE 20: APPLYING EMERGENCY RUNWAY/TAXIWAY/TAXILANE CLOSURE TO CARRY OUT <u>REPAIR WORK</u>

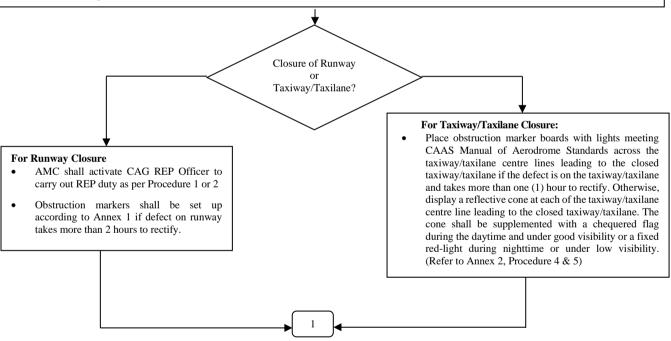
The Airside Safety Inspection Teams (ASIT) /Airfield Lighting Shift Team (ALST)/CAG Officer/authorised RTO under the direction of CAG Project Officer spotted a defect on the runway/taxiway/taxilane during their inspection, which could pose a danger to aircraft operations.

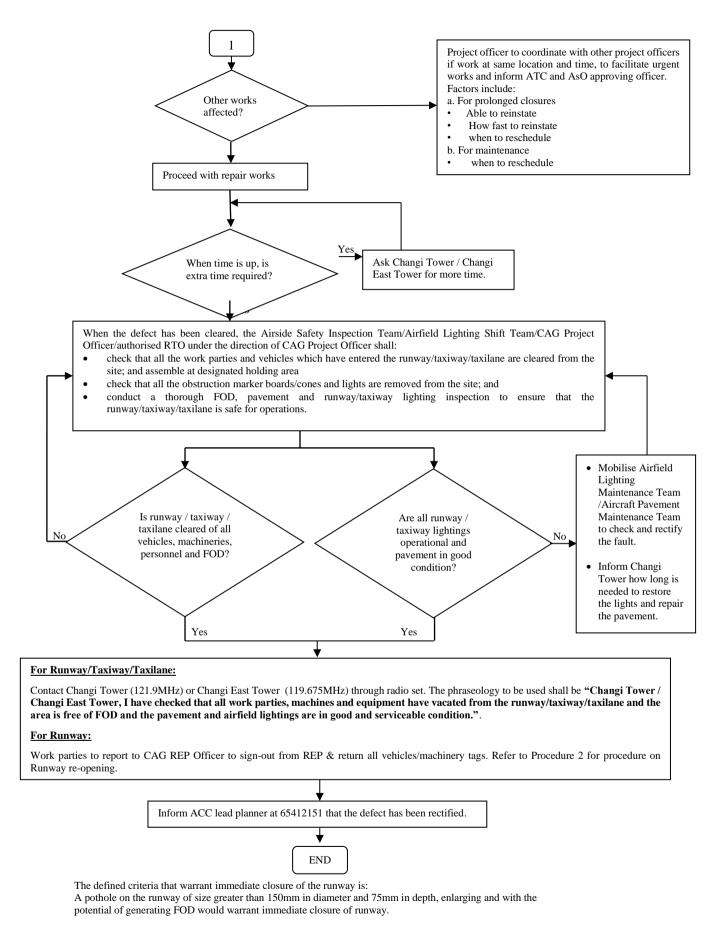
The following defects are defects which warrant immediate closure of runway/taxiway/taxilane. This list shall serve as a guide to the Airside Safety Inspection Teams/Airfield Lighting Shift Team/CAG Officer/authorised RTO under the direction of CAG Project Officer but shall not be taken as exhaustive. For defects which are not listed below, the Airside Safety Inspection Teams/Airfield Lighting Shift Team/CAG Officer/authorised RTO under the direction of CAG Project Officer shall assess whether to invoke this procedure based on their judgmental assessment and experience:

- (i) Surface flooding at runway/taxiway/taxilane
- (ii) Pothole of size greater than 15 cm in diameter at runway / taxiway\*
- (iii) Outage of both sets of Precision Approach Path Indicator (PAPI) lights on the landing direction.
- (iv) Unserviceable light adjacent to another unserviceable light during CAT II ILS operation / outage of one complete circuit of runway lights;
- (v) Deep erosion of runway/ taxiway / taxilane strip surface;
- (vi) Obstacles on the runway/taxiway or runway/taxiway strip or infringing the associated approach/take-off surfaces;
- (vii) Rubber tyre debris or other large quantity of debris scattered on the runway/taxiway /taxilane surface;
- (viii) Excessive bird activities on a runway or within the approach/take-off areas;
- (ix) Fuel/Hydraulic Fluid leakage or spillage on runway/taxiway/ taxilane;
- (x) Friction level that drops below 0.34(95km/h) or 0.50 (65km/h) on any 100m section of the runway.

The ASIT/ALST/CAG Officer/authorised RTO under the direction of CAG Project Officer shall:

- Inform Changi Tower and AMC that the runway/taxiway/taxilane is not safe for aircraft operations and how long is needed to rectify the defects;
- If NOTAM action is needed, CAG Project Officer shall submit draft & NOTAM proposal to CAG Airside Operations for promulgation.
- To seek approvals from Changi Tower to close taxiway/taxilane, and from AMC to close runway for critical pavement defects;
- Inform all affected parties





#### CLOSING OF RUNWAY 1 FOR MORE THAN TWO (2) HOURS TO CARRY OUT MAINTENANCE WORK

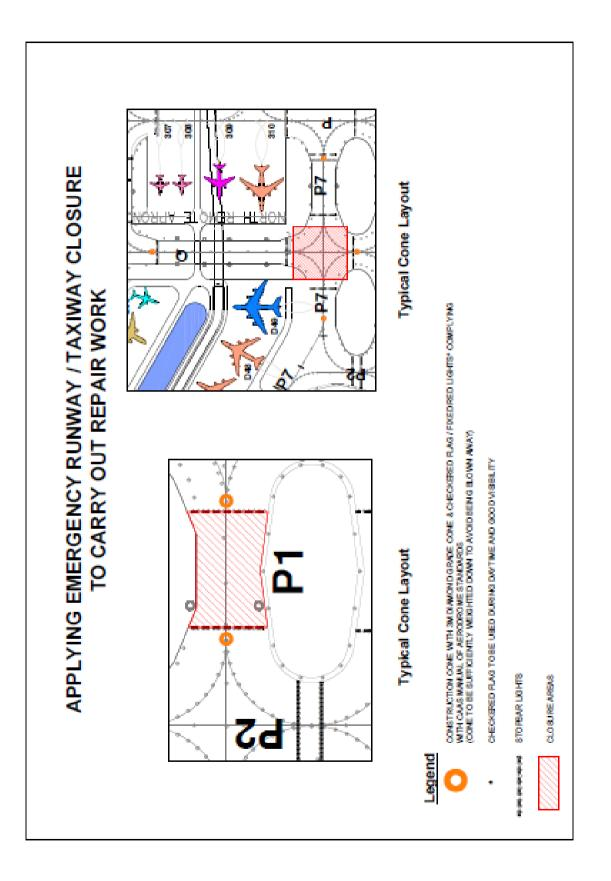


Inventory		Qty		
Marker boards	-	5	Cones	Total: 47
Lighted cross	٢	2	<b>x6 each:</b> W3, W4, W5, W6 & W7	30
White cross markers	83	2	<b>x5 each:</b> M4, M5 & SASCO Crossing	15
(+ weights)		(+48)	x2 each: REP access road △	2

#### CLOSING OF RUNWAY 3 FOR MORE THAN TWO (2) HOURS TO CARRY OUT MAINTENANCE WORK

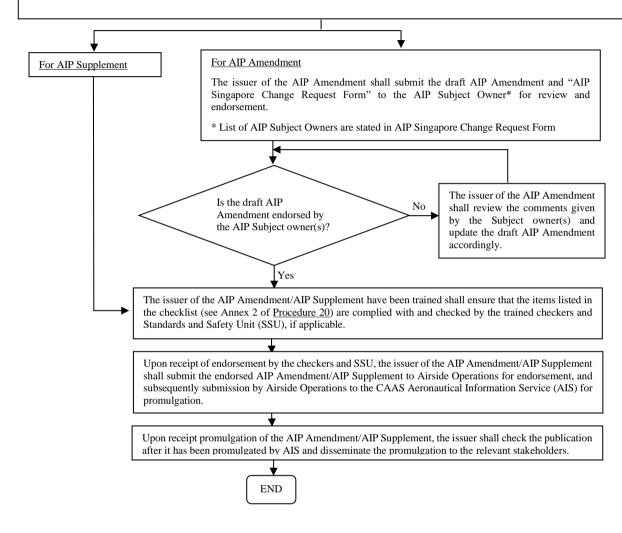


Inventory		Qty	Cones		Total: 43
Marker boards		6	Colles		TO(d), 43
Lighted cross	0	2	<b>x9 each:</b> A4 <b>x6 each:</b> A5, A6, A7, A8, A9	Δ	9 30
White cross markers (+ weights)	cross markers 🔀 2 x2 each: REP access road &		4		



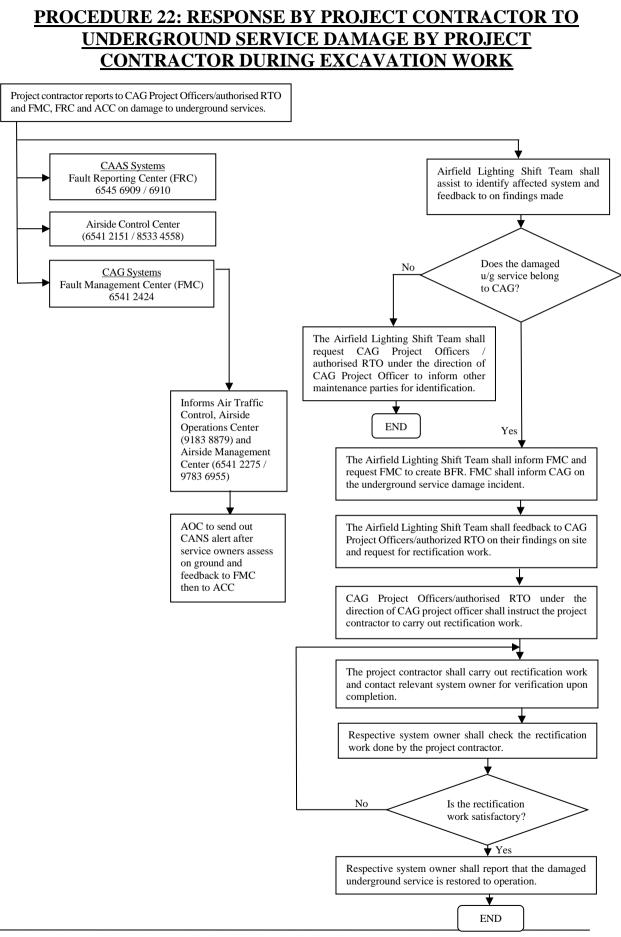
## PROCEDURE 21: PREPARING AND DISSEMINATING AIP AMENDMENT/AIP SUPPLEMENT

CAG Maintenance/Project Officer who have been trained to issue AIP amendment / AIP Supplement\* shall go through the <u>Changi Aerodrome</u> <u>Manual (CAM) Part 4.1 on Aerodrome Reporting</u> before preparing a draft AIP Amendment / AIP Supplement and carry out a risk assessment on the impact of the proposed changes / activities, e.g. construction work to airside facilities, if applicable.



#### Additional Note:

- For newly constructed / rehabilitated aircraft parking stands, early confirmation on the data by the licensed surveyor through email would be established prior to submission of endorsed as-built drawings.
- Project / maintenance officer shall ensure that updates in the AIP and aerodrome manuals are made whenever there are changes to the infrastructure.
- For permanent changes to the information contained in the AIP, or completion of new airfield infrastructure (e.g. new taxiway / new aircraft stand etc.), CAG Maintenance/Project Officer shall inform Master Planning(Airfield Capacity Planning team) to update the changes in the Changi Aerodrome Manual (CAM) and in AIP Singapore accordingly.
- For AIP/AIP supplement promulgation, the form shall only be signed off if a proper safety assessment has been carried out where applicable.
- For permanent changes that are put up using NOTAMs, an additional "AIP Singapore Change Request Form" is needed to submit to AIS for AIP amendment.
- For permanent changes that are put up using AIP Supplement, an additional "AIP Singapore Change Request Form" is needed to submit to AIS for AIP amendment.
- For amendment on WSSS AD2.24 Aerodrome Chart AD-2-WSSS-ADC-2, in parallel with the submission to CAAS AIS, the issuer of the AIP amendment shall extend a copy to AES (for their update of the crash map).
  - Both "AIP Singapore Change Request Form" & "Template for AIP Supplement" can be found in E&D Document Management System Software Newforma -> Safety folder.



AWPC/50

## PROCEDURE 23: PROCEDURE FOR CANCELLING RUNWAY/TAXIWAY/TAXILANE/AIRCRAFT STAND CLOSURE OUTSIDE CAG NORMAL WORKING HOURS

The Maintenance/Project contractor has requested and obtained approval for a runway/taxiway/taxiway/taxilane/aircraft stand closure through CAG Officer. Due to unforeseen circumstances, the contractor requests to cancel the pre-arranged closure on the day of the closure which happens to be outside CAG normal working hours.

The Maintenance/Project contractor shall inform the respective CAG Officer/authorised RTO under the direction of CAG Project Officer and make known his intent to cancel the pre-arranged closure.

CAG Officer/authorised RTO under the direction of CAG Project Officer, upon notification by the contractor, shall convey the message to Changi Tower (6541 2416) / Changi East Tower and FMC (6541 2424), giving his full name, area of work to be cancelled (provide NOTAM number if available) and handphone number in the event that clarification needs to be sought.

CAG Officer (listed in CAG Authorised name list) shall call and email AIS to issue a NOTAM to cancel the pre-arranged runway/taxiway/taxilane/aircraft stand closure. (use standard email format and indicate the NOTAM number to be cancelled).
Standard email format: (AIS contact number: 6595 6056)
Caas_ATCSOA@caas.gov.sg Caas_ATCSOB@caas.gov.sg Caas_ATCSOC@caas.gov.sg Caas_ATCSOD@caas.gov.sg CAAS-ATSATCSO-WSALL@CAAS.gov.sg Dear AIS officer,
As per our tele-conversation. Due to last minute unforeseen circumstances. We would like to cancel the closure on runway/taxiway/taxilane/aircraft stand As such we would like to seek your assistance to issue a NOTAM to cancel existing NOTAM no
A return reply via this email is appreciated.
Regards
•

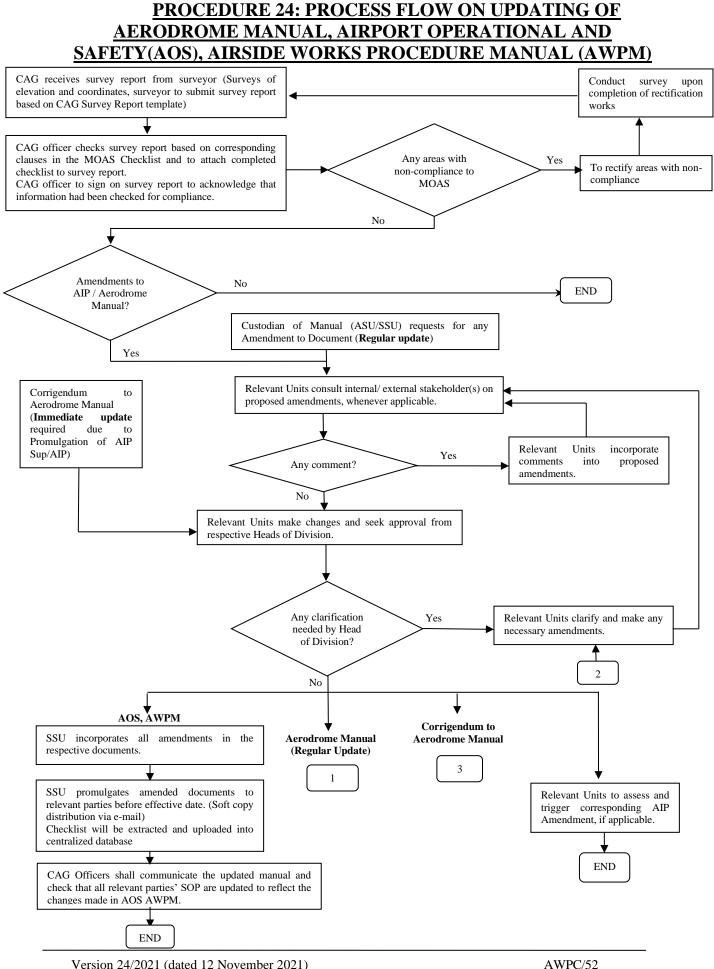
Upon receiving the request for cancellation, AIS shall reply the email with a new NOTAM number confirming that the original NOTAM has been cancelled.

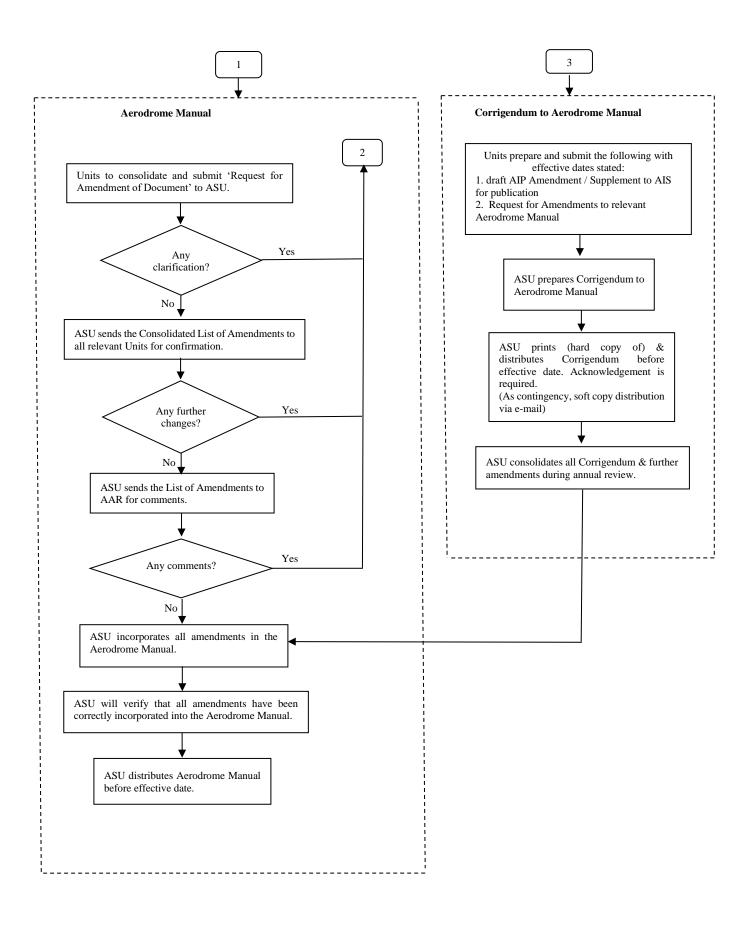
Upon receiving the reply from AIS, CAG Officer/authorised RTO under the direction of CAG Project Officer shall inform Changi Tower, the NOTAM issuer and all affect parties.

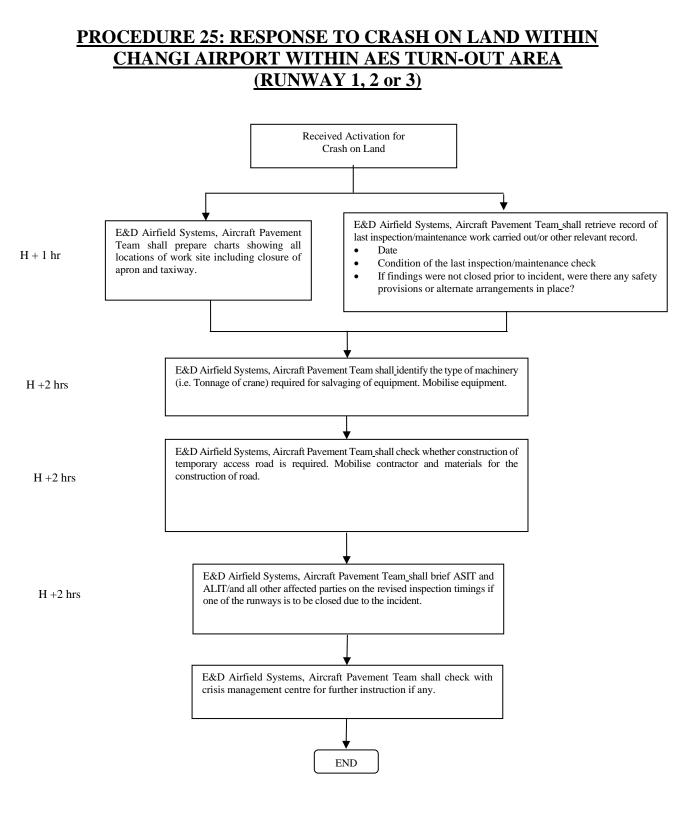



Note:

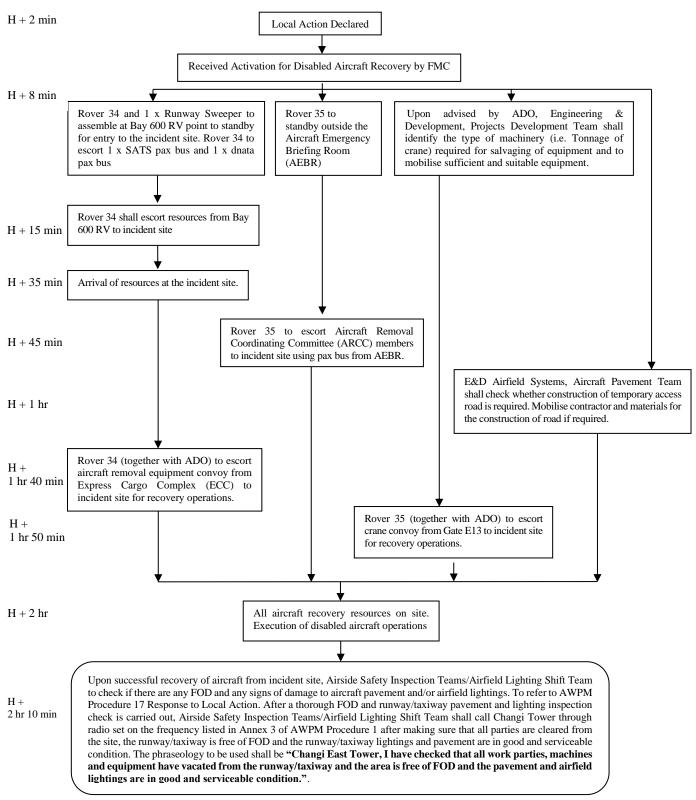
- 1) If the Original NOTAM contains of several other dates and which will be cancelled together with the runway/taxiway/taxilane/aircraft stand to be closed, then the issuer of the NOTAM shall re-issue a new NOTAM for the rest of the remaining dates.
- There is no requirement to cancel the NOTAM if the CAG Officer/authorised RTO so decides to re-open the runway/taxiway/taxilane/aircraft stand earlier after it has been closed according to the approved timing.











## PROCEDURE 27: PROCESS FLOW ON COMMISSIONING AND HANDING OVER UPON COMPLETION OF PROJECT <u>AT MOVEMENT AREA</u>

Upon completion of any airside project work, the contractor shall conduct inspections, testing & commissioning works with CAG Maintenance/Project officers. The inspections and testing and commissioning works shall be carried out in accordance to the requirements spelt out in the contract specifications and the findings/ results shall be recorded in the inspections, testing and commissioning forms.

Upon certifying that the project has been completed satisfactorily, the CAG Maintenance/Project officer shall inform the respective parties responsible for taking over the new facility for operations and maintenance and arrange for a handing over inspection with the users. CAG maintenance / project officer shall ensure that the new aircraft movement area remains inaccessible to aircraft by marking it as a closed aircraft movement area until the handing and taking over process has completed.

# This list below shall serve as a guide for areas to be checked, acknowledged and taken over by respective parties. The project officer shall consult all the respective system owners for their detailed handing/taking over checklist prior to handing over. <u>Civil work\*</u>

- Pavement condition
  - Quality of dimension airfield marking
- Drainage, turfing
- FOD

#### Airfield Lighting System\*

- Airfield Lighting
- Taxiway guidance signs
- Aircraft Stand Manoeuvring Guidance Light System
- Airfield Ground Lighting Control & Monitoring System

#### CAFHI\*

- Fuel pits available for the intended aircraft types

#### PLB/ADGS\*

- PLB serviceability, including fixed gangway and movable arms
- PLB security doors
- PLB obstacle lights
- ADGS serviceability
- INS sign
- Aircraft stand bay indicator sign

#### Floodlights\*

- Floodlights and lighting levels
- Obstacle lights on high mast
- Earth Receptacle & Lightning Protection

#### CCTV \*

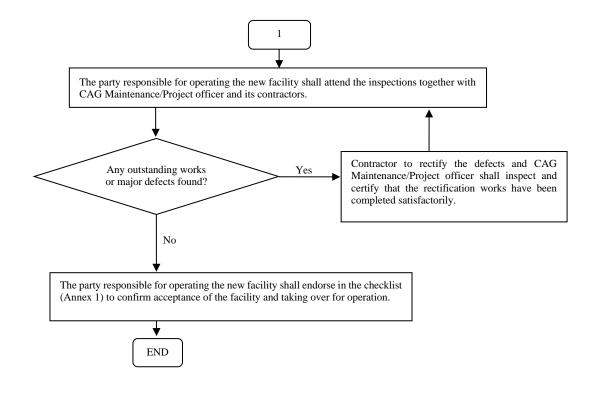
- CCTV on high mast, if any

#### Master Planning \*

- Safety separation distances
- Safety distance to object
- Marking and lighting of obstacles
- Sizing of the ESA and EPS is sufficient for the ground handler
- 2<sup>nd</sup> layer of checks on as-built drawings, to ensure compliance to MOAS upon completion of markings, guidance sign and other visual aids modification or construction.

#### \*if applicable





#### Checklist for Commissioning of Airside Infrastructure and Works

P	roject Tit	le:		
		* Runway / Taxiway	:	
		Aircraft Parking Stand	:	
		Other Works	:	

No	Facility / Equipment	Compliance / Functionality Checked	Check Status	Checked By	Signed / Date	Remarks / Comments Addressed
1	<u>Civil Works</u>	-	-			
1.1	Condition of Runway / Taxiway pavement		*Acceptable / To Rectify / NA			
1.2	Runway / Taxiway ground markings dimension in accordance to specifications		*Acceptable / To Rectify / NA			
1.3	Condition of Parking Stand pavement		*Acceptable / To Rectify / NA			
1.4	Parking Stand ground markings dimension in accordance to specifications		*Acceptable / To Rectify / NA			
1.5	Stop-line markings dimension in accordance to specifications for each aircraft type		*Acceptable / To Rectify / NA			
1.6	Primary and Secondary Roadway		*Acceptable / To Rectify / NA			
1.7	Roadway ground markings dimension in accordance to specifications		*Acceptable / To Rectify / NA			
1.8	Jet blast deflector		*Acceptable / To Rectify / NA			
1.9	Drains		*Acceptable / To Rectify / NA			
1.10	Turfing		*Acceptable / To Rectify / NA			



No	Facility / Equipment	Compliance / Functionality Checked	Check Status	Checked By	Signed / Date	Remarks / Comments Addressed
2	PLB / ADGS					
2.1	Fixed gangway serviceability		*Acceptable / To Rectify / NA			
2.2	PLB serviceability		*Acceptable / To Rectify / NA			
2.3	PLB security doors		*Acceptable / To Rectify / NA			
2.4	PLB red obstacle lights		*Acceptable / To Rectify / NA			
2.5	PLB safety zone ground markings dimension in accordance to specifications		*Acceptable / To Rectify / NA			
2.6	ADGS display & control panel		*Acceptable / To Rectify / NA			
2.7	INS sign constructed in accordance to specifications		*Acceptable / To Rectify / NA			
2.8	Bay indicator sign constructed in accordance to specifications		*Acceptable / To Rectify / NA			
2.9	Gate Operating System (GOS) updated		*Acceptable / To Rectify / NA			
3	ANCILLARY BUILDING SERVICES AND M&E SYSTEMS					
3.1	Apron Floodlight & lighting levels To attached lux level reading and check against specifications as stipulated in MOAS.		*Acceptable / To Rectify / NA			
3.2	Apron floodlight OG box + plinth		*Acceptable / To Rectify / NA			
3.3	Lightning protection shelter		*Acceptable / To Rectify / NA			
3.4	Earth receptacle		*Acceptable / To Rectify / NA			
3.5	OBS lights for jet blast fence		*Acceptable / To Rectify / NA			

No	Facility / Equipment	Compliance / Functionality Checked	Check Status	Checked By	Signed / Date	Remarks / Comments Addressed
4	AFL system / ALCMS					
4.1	Runway / Taxiway centerline and edge lights To attached specifications of installation		*Acceptable / To Rectify / NA			
4.2	Airfield mandatory and information signs constructed in accordance to specifications in terms of dimension and luminance		*Acceptable / To Rectify / NA			
4.3	Airfield Ground Lighting Control & Monitoring System (AGLCMS) updated		*Acceptable / To Rectify / NA			
4.4	Aircraft Stand Manoeuvering Guidance Light System		*Acceptable / To Rectify / NA			
4.5	Guidance signs are designed and constructed in compliance with MOAS / ICAO Annex 14		*Acceptable / To Rectify / NA			
5	CCTV	•				
5.1	Camera Coverage of Aircraft Parking Stand/Runway/Taxiway		*Acceptable / To Rectify / NA			
6	Fuel hydrant system					
6.1	Underground fuel hydrant pit location		*Acceptable / To Rectify / NA			
6.2	Dimension of markings for hydrant pits in accordance to specifications		*Acceptable / To Rectify / NA			
6.3	Height of protrusion of fuel pit above pavement level		*Acceptable / To Rectify / NA			
6.4	CAFHI infrastructure has been commissioned in line with relevant JIG Standards. CAFHI to send CAG confirmation by the project consultant that the relevant commissioning tests have been conducted and are satisfactory		*Acceptable / To Rectify / NA			
7	Compliance checks					
7.1	Safety separation distances between runway / taxiway		*Acceptable / To Rectify / NA			
7.2	Safety separation distances to object		*Acceptable / To Rectify / NA			
7.3	Marking and lighting of obstacles		*Acceptable / To Rectify / NA			

No	Facility / Equipment	Compliance / Functionality Checked	Check Status	Checked By	Signed / Date	Remarks / Comments Addressed
7.4	Sizing of the ESA/EPA at parking stand		*Acceptable / To Rectify / NA			
7.5	Geographical WGS-84 survey requirements		*Acceptable / To Rectify / NA			
7.6	Markings for ERA, ABL for parking stand		*Acceptable / To Rectify / NA			
7.7	Pavement slope compliance to MOAS		*Acceptable / To Rectify / NA			
8	Systems					
8.1	Inclusion of infrastructure in e-inspection (inspection checklist)		*Acceptable / To Rectify / NA			
9	Documentation					
9.1	Issuance of NOTAM		*Acceptable / To Rectify / NA			
9.2	Issuance of AON		*Acceptable / To Rectify / NA			
9.3	Submission of AIS publication (AUP Supp, AIP amdt) Project officer to ensure that information submitted is aligned with updates to the aerodrome manual.		*Acceptable / To Rectify / NA			
9.4	Update to Aerodrome Manual (CAM / SAM) Project officer to ensure that information submitted is aligned with updates to the AIP / AIP Supp.		*Acceptable / To Rectify / NA			
10	Others					
10.1	Operational item (pushback procedure in AOCS)		*Acceptable / To Rectify / NA			
10.2	Operational item (fire extinguisher at parking stand)		*Acceptable / To Rectify / NA			
10.3	Operational item (FOD bin)		*Acceptable / To Rectify / NA			
10.4	Others (to specify:)		*Acceptable / To Rectify / NA			

#### \*<u>Note:</u>

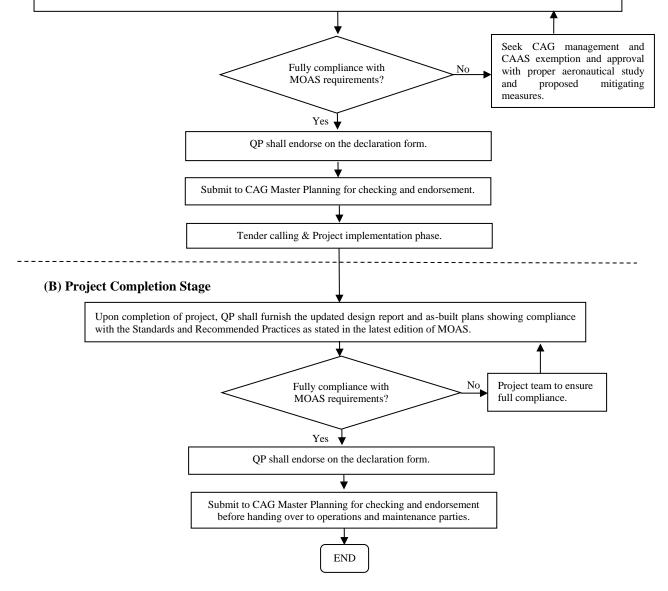
- Handover shall only commence upon approval from CAAS, AAR
- All items checked should be compliant to MOAS and critical dimension (i.e. Marking font size, safety distances, e.t.c) shall be recorded.
- As-built drawings to be attached once available and uploaded into internal drawing management system (i.e. Newforma for E&D), after handing-over.
- As-built drawings to be attached once available and uploaded into internal drawing management system (i.e. Newforma for E&D), after handing-over.

and Over	Taking Over	Witness By	
&D / CE PDCO)	(Operations)		
ection :	Division :	Company	:
ame :	Name :	Name	:
esignation :	Designation :	Designation	:
gnature :	Signature :	Signature	:
ate / Time :	Date / Time : iway / Taxilane / Aircraft Parking Stand / Others: (	Date / Time	:)
		Date / Time Witness By	:)
frastructure Type: <u>*Runway/ Taxi</u> and Over	iway / Taxilane / Aircraft Parking Stand / Others: ( Taking Over		:) )
frastructure Type: <u>*Runway/ Taxi</u> and Over &D / CE PDCO)	iway / Taxilane / Aircraft Parking Stand / Others: ( Taking Over (E&D Maintenance)	Witness By	:) ) :
frastructure Type: <u>*Runway/ Taxi</u> and Over &D / CE PDCO) ection :	iway / Taxilane / Aircraft Parking Stand / Others: ( Taking Over (E&D Maintenance) Division :	Witness By Company	:) 
frastructure Type: <u>*Runway/ Taxi</u> and Over &D / CE PDCO) ection : ame :	iway / Taxilane / Aircraft Parking Stand / Others: ( Taking Over (E&D Maintenance) Division : Name :	Witness By Company Name	:) 

## PROCEDURE 28: PROCESS FLOW ON DESIGN CHECK TO ENSURE COMPLIANCE TO CAAS MANUAL OF AERODROME STANDARDS

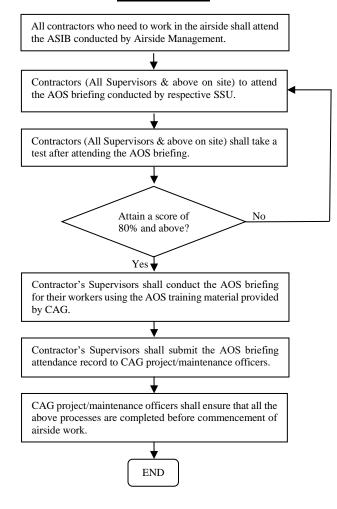
#### (A) Before Tender Calling Stage

The design consultant Qualified Person (QP) shall furnish CAG the airfield design report and plans before tender calling to confirm full compliance with the Standards and Recommended Practices as stated in the latest edition of Manual of Aerodrome Standards (MOAS), and/or to highlight any deviations from these requirements with aeronautical study done to show mitigation efforts to deliver an equivalent level of safety provision.



*Refer to checklist in E&D Document Management System Software – Newforma-> Safety folder* - Declaration On compliance to CAAS Manual Of aerodrome Standards for Airfield Design at Changi & Seletar Airports

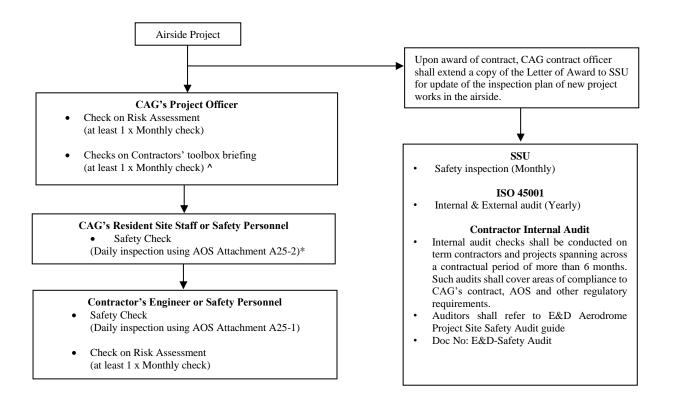
## PROCEDURE 29: SAFETY BRIEFING WORKFLOW FOR AIRSIDE SAFETY INDUCTION BRIEFING (ASIB) & AIRPORT OPERATIONAL SAFETY REQUIREMENTS (AOS) BRIEFING



#### **Detail of AOS Briefing:**

- 1<sup>st</sup> step briefing by respective division SSU
- 2<sup>nd</sup> step demonstrate their understanding of AOS to trainer
- 3<sup>rd</sup> step conduct AOS Test (~ 40 test questions)
- 4<sup>th</sup> step mark test papers
- 5<sup>th</sup> step review test questions

## PROCEDURE 30: SAFETY INSPECTION FRAMEWORK (DEVELOPMENT / PROJECT)



\* On days that the site supervisory personnel are not at work due to public holidays or weekends, the contractor shall assign a person holding a supervisory post or minimally a safety coordinator, to conduct the checks on behalf of the site supervisory personnel. Information of person who has conducted the check on public holidays or weekends shall be indicated on the daily inspection checklist.

To ensure the quality of the checks, photographs of critical check items such as closure markers and markings, obstruction lights and chequered flags shall be taken and forwarded to the site supervisory personnel for verification. Site supervisory personnel shall then attach the photographs and endorse on the checklist on the next working day.

<sup>A</sup> CAG's Project Officer are advised to utilize a copy of the approved risk assessment form to conduct the checks. Mitigation measures checked shall be indicated on the RA with date that it was inspected. However, CAG's Project Officer can exercise their own discretion when conducting such checks if the records are kept in a manner that provides traceability and ensure completeness of check.