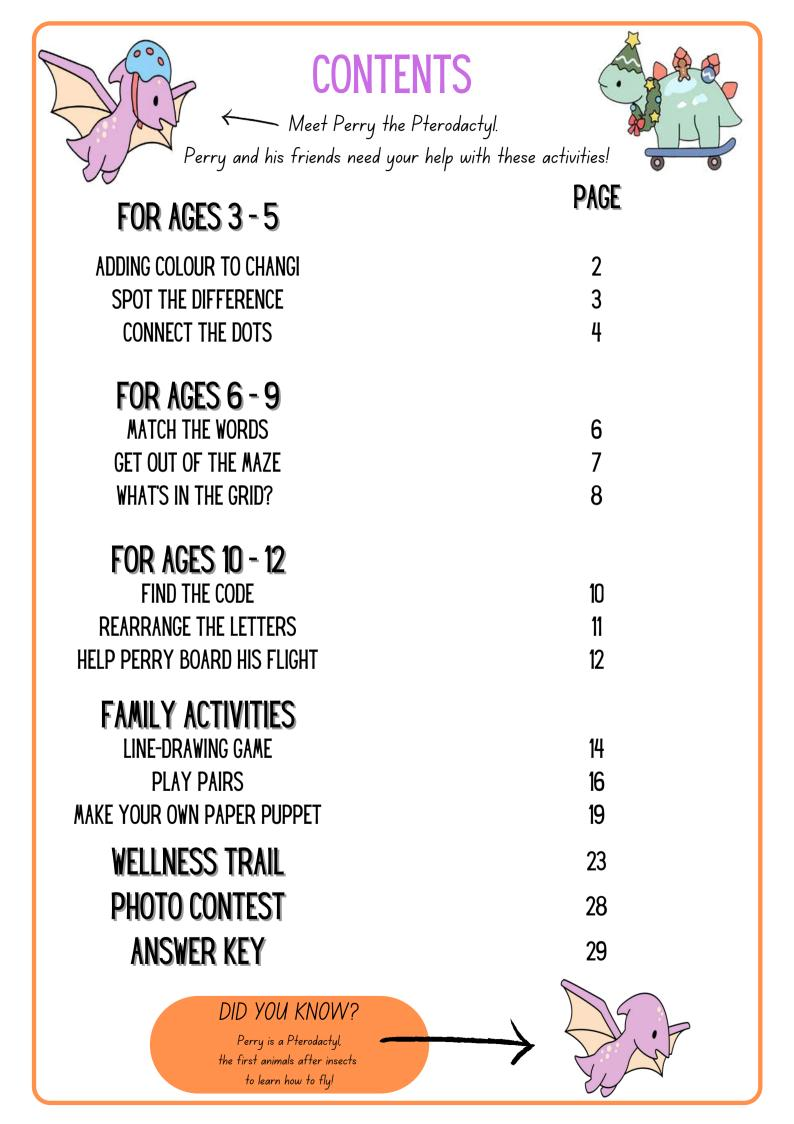
CHANGI KIDS CLUB

Activity booklets for kids and families



This booklet belongs to:





Are you ready? Let's go!

ADDING COLOUR TO CHANGI

Colour in a picture of dinosaurs roaming around Changi Airport's airfield, using whatever colours you want!



2

SPOT THE DIFFERENCE !


Help our customs officer circle the 3 differences between these two bags of luggage!





CONNECT THE DOTS

Help Perry connect the dots and find out what's in the picture!








Are you ready? Let's go!

HELP PERRY MATCH THE WORDS

Match the pictures on the left to the words on the right!






STEGOSAURUS

RAIN VORTEX

T-REX


VELOCIRAPTORS


CONTROL TOWER



GET OUT OF THE MAZE

Help Perry through the maze to find his friends at the end!






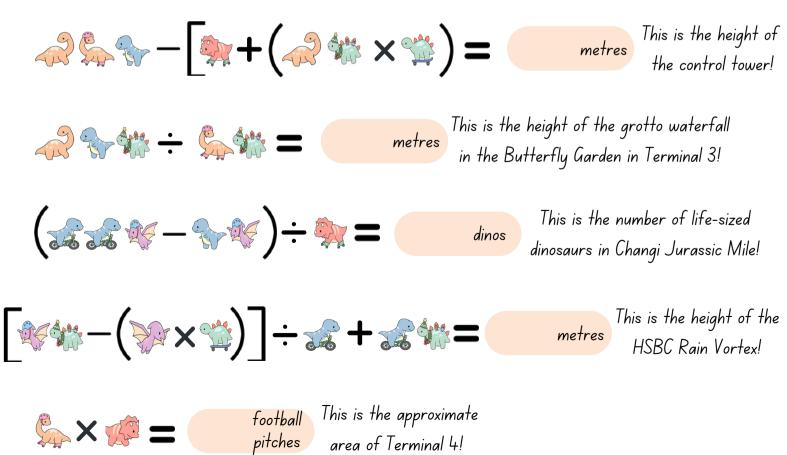
AGES 10-12

Are you ready? Let's go!

HELP PERRY FIND THE CODE

Match the dinosaurs to their numbers and crack the equations for Perry!

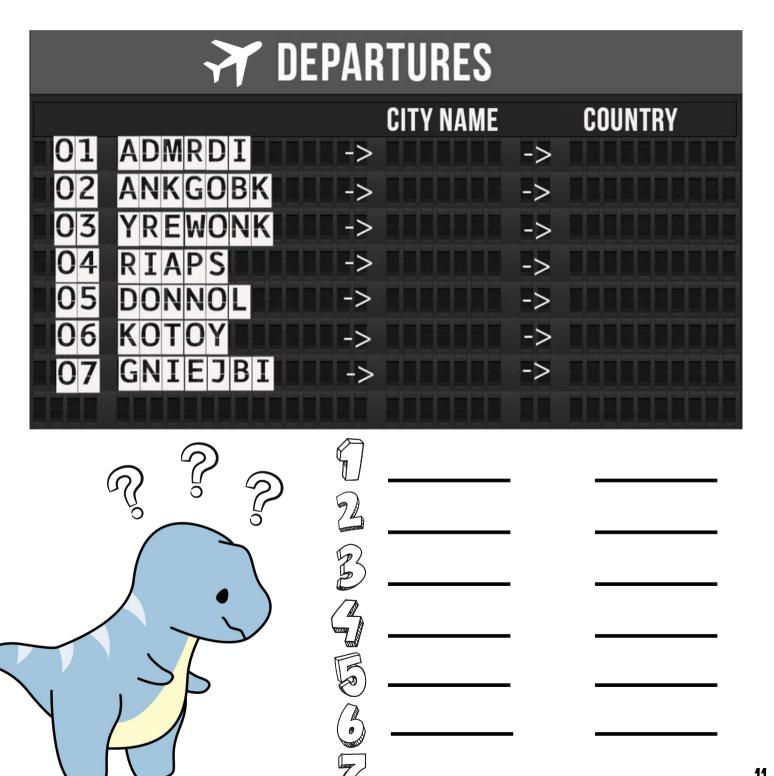




HELP PERRY REARRANGE THE LETTERS

Somebody messed with the departure board and jumbled up all the city names! Help Perry rearrange the letters to find out the correct city names, and then the countries they're in





HELP PERRY BOARD HIS FLIGHT

Despite having wings, Perry has to take a plane to visit his friends overseas, as the distance is just too far for him to fly! As it's his first time flying on a plane, he needs your help to show him the proper steps to board a plane, as well as what country he's flying to below!



Before leaving the check-in counter, make sure you've been issued the correct boarding pass



Approach the check-in counter with your travel documents: valid passport, air ticket or booking confirmation, and visa



Say your farewells and proceed to the Departure Transit Hall. Now's the time to shop, grab a bite and enjoy the transit facilities.

G



Pack all your luggage according to security guidelines.



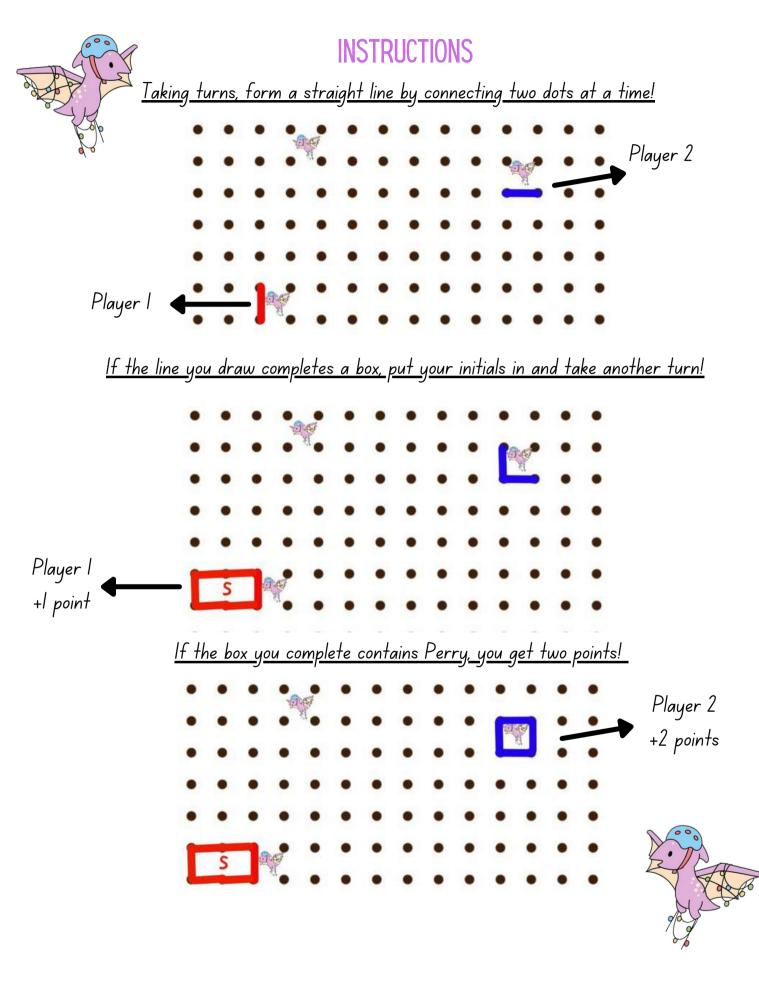
Check the Flight Information Display Screens to find out your airline's check-in row

Find out what country Perry is flying to by ordering the steps according to the letter they are represented with! 12



Let's play as a family!

PERRY THE PTERODACTYL LINE-DRAWING GAME




PERRY THE PTERODACTYL LINE-DRAWING GAME



IT'S YOUR TURN, Have fun !











<u>Print and cut out the playing cards on page. 18</u> You should have 8 cards in total - 4 pairs with identical images!



Shuffle the cards and face them downwards




<u>Players take turns to flip open a card and then close it. Do not show the card you open</u> <u>to the other player.</u>



PLAY PAIRS INSTRUCTIONS




Remember the card you've opened. Find as many identical pairs as you can!




<u>Once you've found a pair, keep both</u> <u>cards and reshuffle the deck</u>





<u>If a player finds a wrong pair, put the</u> <u>cards back and reshuffle the deck</u>





The game ends when there are no more cards left on the table. Player with more pairs wins!


























CREATE YOUR OWN PERRY PUPPETS INSTRUCTIONS

<u>Before you start, here's what you'll need</u> Scissors Tape Stick String

Print out page 22 and fold the paper along the dotted lines



<u>Cut the shapes out along the solid black lines</u>






CREATE YOUR OWN PERRY PUPPETS INSTRUCTIONS


You should have 2 shapes cut out



Make a slit along the small line on the back of the pterodactyl's head. Insert the smaller piece through the slit. This will be your Pterodactyl's mouth!




Make 2 holes in the middle of your Pterodactyl's body






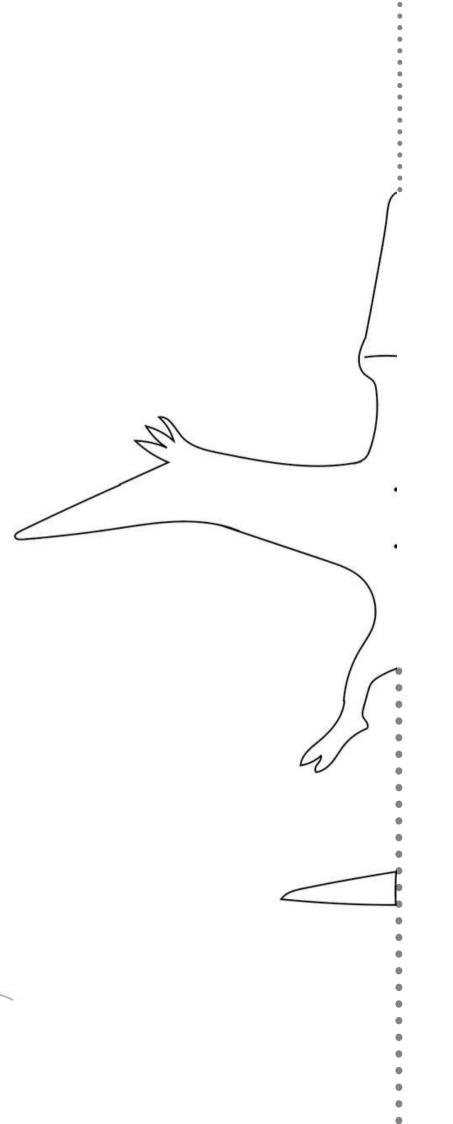
CREATE YOUR OWN PERRY PUPPETS INSTRUCTIONS


Loop your string through both holes and tie a small knot



<u>Attach both ends of your string to a chopstick.</u> <u>Your Pterodactyl is ready to fly!</u>







Time to head down to Changi as a family!

I SPY WITH MY LITTLE EYE HOW TO PLAY!

Explore the 3 locations: Jurassic Mile Hub & Spoke Jewel

Spot what we are referencing in the 'Question' page and write down the answer on the page labelled "Answers"

Post a photo of your answers on Instagram, with the hashtag #Changiphototrail and remeber to tag us at @changiairport

I SPY WITH MY LITTLE EYE QUESTIONS

Jurassic Mile

Name the colors of the baby pterodactyls that are holding a golf ball in their mouths!

Answer:

Hub & Spoke

I let people rent their wheels next to Hub and Spoke. What's my name?

Answer:

Jewel

Each day, I pass through the Rain Vortex. Among everyone who visits Jewel, I get the best view of the rain vortex! What am I? (Hint: Look up!)

Answer:

BINGO PHOTO TRAIL HOW TO PLAY!

1) Take a family photo in front of the landmark

Cross out the landmark that you have taken a photo in front of!

3 As long as you cross out any 3 of the boxes in a horizontal, vertical or diagonal line, you have completed the task!

Post the photos you have taken on Instagram, with the hashtag #Changiphototrail Remember to tag us at @changiairport

BINGO PHOTO TRAIL



Yellow T-Rex en route to Jurassic Mile

Hub & Spoke Green Lawn Flying Dinosaur at the start of Jurassic Mile

In the Shiseido Forest Valley at Jewel

Hub & Spoke Flower Wall Dinosaur hatching from an egg at Jurassic Mile

In front of the Jewel Rain Vortex Hub & Spoke Baby Dinosaur Hatching

In the Bamboo Forest at Jewel


27

PHOTO CONTEST

At each photo spot, snap a creative pic! Tag us @changiairport on Instagram and Facebook. Most creative entries stand to win a Disney Tsum Tsum tote bag, water bottle, cooler bag, towel and tigger cushion!



*Unlimited entries. 3 winners will be chosen, 1 from each social channel. Other T&Cs apply.




Find out the answers here!

SPOT THE DIFFERENCE !

Help our customs officer circle the 3 differences between these two bags of luggage!








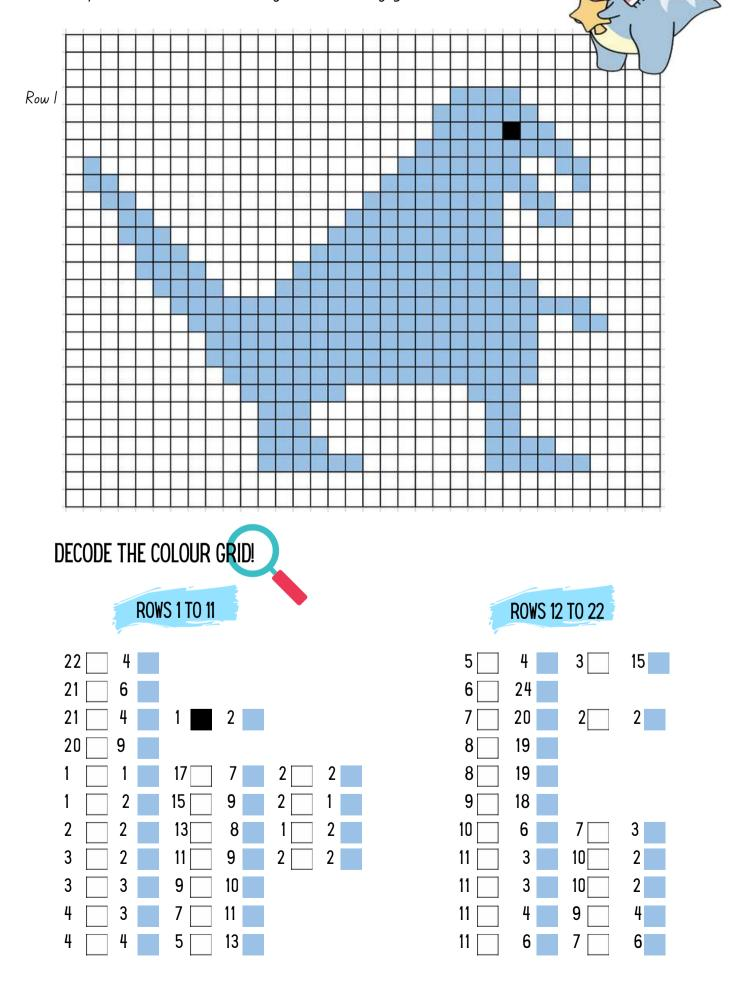
HELP PERRY FIND HIS FRIENDS

Complete the maze for Perry to meet his friends at the end!




HELP PERRY CODE THROUGH THE GRIDS

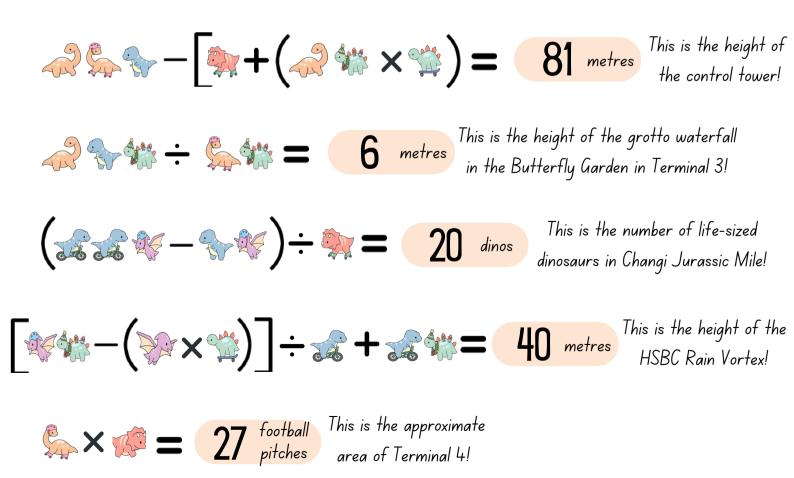
Decipher the colours of each gridbox to bring your dino to life!



HELP PERRY FIND THE CODE

Match the dinosaurs to their numbers and crack the equations for Perry!






HELP PERRY REARRANGE THE LETTERS

Somebody messed with the departure board and jumbled up all the city names! Help Perry rearrange the letters to find out the correct city names, and then the countries they're in





DIRECT PERRY ON HOW TO BOARD HIS FLIGHT

Despite having wings, Perry has to take a plane to visit his friends overseas, as the distance is just too far for him to fly! As it is his first time flying on a plane, he needs your help to show him the proper steps to board a plane!



Before leaving the check-in counter, make sure you've been issued the correct boarding pass

G

Ε



Approach the check-in counter with your travel documents: valid passport, air ticket or booking confirmation, and visa



Say your farewells and proceed to the Departure Transit Hall. Now's the time to shop, grab a bite and enjoy the transit facilities.



Pack all your luggage according to security guidelines.



Check the Flight Information Display Screens to find out your airline's check-in row

Find out what country Perry is flying to by ordering the steps according to the letter they are represented with!